# Continuity in Medication Management

A Handbook for South Australian Hospitals

The information in this document was last updated at the time of publication in 2010. Use clinical judgement when consulting with the document.



## **Executive Summary**

The South Australian and Australian governments have committed to a process of pharmaceutical reform in public hospitals. The key outcomes of the reforms are improved safety and quality of medication management services and increased equity of access to medications for patients.

This handbook outlines the Australian Pharmaceutical Advisory Council's (APAC) guiding principles to achieve continuity in medication management and provides information on how to implement them. The guiding principles support a multi-disciplinary approach to enhance the quality use of medicines, reduce the harm caused by medicines misuse and misadventure, and improve medication management during admission and when patients transfer between different care settings.

All hospitals, whether participating in the pharmaceutical reforms or not, will find this handbook a valuable resource for improving medication management.

## Recommendations

- > That hospital executive management and senior health care professionals acknowledge their duty of care to provide leadership in medication management in order to achieve optimal health outcomes for patients and the goals and objectives of the organisation.
- > That hospital executive management ensure that systems exist and resources are provided to enable medication management across the continuum of care.
- > That hospital executive management and senior health care professionals acknowledge their role in the medication management pathway by ensuring procedures are in place so all staff understand their responsibilities.

## Table of Contents

Executive Summary	1
Recommendations	1
Introduction	4
Quality Use of Medicines	4
Purpose	5
Background	5
Medication Management Cycle	6
APAC guiding principles	8
APAC Milestones	11
APAC Key Performance Indicators	11
Applicability	11
1. Leadership for	
Medication Management	13
Guiding Principle 1	13
Policy Statement	13
SA APAC Key Performance Indicator	13
2. Responsibility for	
Medication Management	14
Guiding Principle 2	14
Policy Statement	14
SA APAC Key Performance Indicators	14
3. Accountability for	
Medication Management	15
Guiding Principle 3	15
Policy Statement	15
SA APAC Key Performance Indicator	15
4. Medication History	16
Guiding Principle 4	16
Background	16
Responsibility	16

Procedure	17
Medication History Information	18
Checklist	19
Communication	19
Resources	19
SA APAC Key Performance Indicators	20
Medication History Pathway	20
5. Medication Review	
and Reconciliation	21
Guiding Principle 5	21
Background	21
Responsibility	22
Procedure	22
Communication	24
Resources	24
SA APAC Key Performance Indicators	25
Medication Review and Reconciliation Pathway	26
6. Medication Action Plan	27
Guiding Principle 6	27
Background	27
Responsibility	27
Procedure	28
Communication	28
Resources	29
SA APAC Key Performance Indicators	29
7. Supply of Medicines	
Information to Patients	30
Guiding Principle 7	30
Background	30
Responsibility	30
Procedure	30
Communication	32
Resources	32

SA APAC Key Performance Indicators

33

8. Ongoing Access to Medication	34
---------------------------------	----

Guiding Principle 8	34
Background	34
Responsibility	34
Procedure	34
Communication	36
SA APAC Key Performance Indicators	36

## 9. Communicating Medicines Information

Guiding Principle 937Background37Responsibility37Procedure38Resources38SA APAC Key Performance Indicators39		
Responsibility37Procedure38Resources38	Guiding Principle 9	37
Procedure 38 Resources 38	Background	37
Resources 38	Responsibility	37
	Procedure	38
SA APAC Key Performance Indicators 39	Resources	38
2	SA APAC Key Performance Indicators	39

### 10. Evaluation

Guiding Principle 10	40
Background	40
APAC Guiding Principles and Continuity in Medication Management	40
Responsibility	41
Procedure	41
Resources	41
SA APAC Key Performance Indicators	41
References	43
Further Information	45

Further information
Resources for Health Professionals
Resources for Patients
Supporting/Related Policy

Appendix 1 – APAC Milestones	46
Appendix 2 – Workforce	48
Appendix 3 – SA APAC	
Key Performance Indicators	50
Appendix 4 – Templates	52
MedMAP – FMC, RGH, TQEH	52
Patient Medication History Form - RAH	54
Separation Summary	58
Appendix 5 – Patient	
Information Examples	61
Asthma Action Plan	61
Consumer Medicines Information – Clopidogrel – MIMS	62
Hospital Generated Patient Information – Alendronate – RAH	64
Hospital Generated Patient Information	01
– Omeprazole – WCH	66
Medication Profile – Medprof®	68
Medication Profile – Handwritten Medication Card	69
Dose Administration Aid Backing	71
Warfarin Booklet	72
Appendix 6 – Glossary	73

Appendix 7 – Acknowledgement 76

## Introduction

The South Australian and Australian governments have committed to a process of pharmaceutical reform. The key outcomes of the reforms are:

- > improved safety and quality of medication management services through implementation of the Australian Pharmaceutical Advisory Council's (APAC) guiding principles to achieve continuity in medication management
- > increased equity of access to medications for patients via public hospital access to medicines under the Pharmaceutical Benefits Scheme (PBS).

## Quality Use of Medicines

Australia's National Medicines Policy<sup>1</sup> is a framework based on cooperative partnerships between governments, healthcare practitioners and educators, consumers, industry and the media. The policy aims to 'meet medication and related service needs, so that both optimal health outcomes and economic objectives are achieved for Australians'. It has four central objectives:

- > timely, cost effective access to medicines
- > quality, safety and efficacy standards for medicines
- > quality use of medicines
- > a responsible and viable medicines industry.

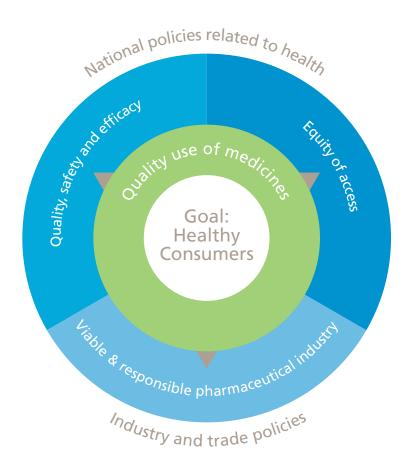


Figure 1: Illustration of the interdependence of the four components of the National Health Policy<sup>2</sup>

The national strategy for the quality use of medicines (QUM) is central to the National Medicines Policy and acknowledges that the four objectives of the policy are interdependent (Figure 1). Quality use of medicines means making the best possible use of medicines to improve health outcomes, while recognising:

- > many people maintain their health without medicines
- > medicines includes prescription, non-prescription, and complementary medicines.

Achieving quality use of medicines across the continuum of care requires commitment, coordination and cooperation among patients, health care professionals and hospital managers.

#### Purpose

This handbook has been developed as part of the Pharmaceutical Reforms Project: it aims to assist South Australian hospitals attain the milestones agreed with the Australian Government, when implementing the APAC guiding principles to achieve continuity in medication management.

The handbook focuses on the policies and activities which support the implementation of the guiding principles. To measure the impact of improving continuity in medication management, key performance indicators have been incorporated for each principle.

All hospitals, whether participating in the pharmaceutical reforms or not, will find this handbook a valuable resource for improving medication management.

### Background

The multi-disciplinary Australian Pharmaceutical Advisory Council (APAC) was formed in 1991 to advise the Australian Government on medicines policy issues. The 'Guiding principles to achieve continuity in medication management'<sup>3</sup> were published in 2005 and provide a broader approach to quality use of medicines across the continuum of care, than the original APAC guidelines published in 1998.

According to the guiding principles, each hospital should have policies and guidelines in place to ensure continuity in medication management. This means the hospital and health care professional will maintain complete and accurate information about the patient's medicines and that it will be available at the point of care. Responsibility and accountability for collecting and maintaining this information should be documented in these medication management policies and guidelines.

## Medication Management Cycle



#### Figure 2: Medication Management Cycle <sup>3</sup>

The medication management cycle encompasses all the activities required to manage the quality use of medicines for patients at each episode of care. These activities are:

- > Decide appropriate treatment and if a medicine is required, decide to prescribe the safest and most cost effective medicine.
- > Transfer the intention to prescribe via a prescription or medicine order to others involved in the medication management cycle.
- > Review the medicine order to ensure optimal use of the medicine, compliance with legislation, clinical appropriateness, and verification of prescribing intent and expected outcomes.
- > Prepare the medicines safely and accurately.
- > Issue the correct medicine with appropriate labelling to ensure the person administering the medicine understands the prescriber's intent.

- > Provide appropriate information to the patient about the medicine, including how to store and use it properly.
- > Distribute and store the medicine safely.
- > Re-assess the need for the medicine (for example, pain relief, symptom control).
- > Confirm that the correct medicine has been supplied and administer as prescribed.
- > Monitor the response to the medicine; this includes self-monitoring by the patient and clinical monitoring by the health care professional.
- > With the patient's consent and in a timely manner, transfer accurate information about the medicine to the health care professional involved in the next episode of care.

Continuity in medication management occurs when all components of the medication management cycle, relevant to the episode of care, are completed and information is transferred to the next care setting. Significant patient harm and sub-optimal use of medicines frequently result from discontinuity. An organisational systems approach has been shown to improve continuity in medication management.<sup>4, 5</sup>

## APAC guiding principles

The APAC guiding principles (Figure 3) provide the framework for supporting the quality use of medicines and developing a medication management policy for an organisation. The patient is at the centre of the medication management process, in partnership with a multidisciplinary health care team. Responsibility for implementing the guiding principles lies with hospital executive managers and those health care professionals involved in the medication management cycle.

Principles 1 to 3 address organisational requirements of leadership, responsibility and accountability for medication management within the hospital. Principles 4 to 9 outline specific patient care activities to ensure continuity in medication management, while principle 10 relates to quality assurance of organisational requirements and evaluation of patient care activities.

The guiding principles<sup>3</sup> are:

#### 1. Leadership

The hospital should have an overarching policy to direct and resource medication management. In a hospital setting, all steps of the medication management cycle should be included when developing policies, procedures and guidelines.

#### 2. Responsibility

Every person involved in the medication management cycle should be aware of and accept responsibility for their role, including where responsibility can be delegated.

#### 3. Accountability

Each hospital manager and health care professional is individually accountable for his or her responsibilities and jointly accountable, with other health care professionals, for ensuring continuity in medication management.

#### 4. Accurate medication history

A complete and accurate medication history will provide a baseline for medication management decisions and should be documented at the time of presentation or admission, or as early as possible in the episode of care.

#### 5. Medication review and reconciliation

The process of medication review commences on admission with reconciliation of the medication history and the medicines currently prescribed, to ensure quality use of medicines throughout the episode of care.

#### 6. Medication Action Plan

The medication action plan is intended to be a 'working' document to support health care professionals and patients in developing medication management strategies. It should include actual and potential problems, with actions recommended to address these problems and medication management goals.

#### 7. Supply of medicines information to patients

Patients should receive verbal and/or written information about their medicines and how to manage them before they transfer to the next episode of care.

#### 8. Ongoing access to medicines

Patients should receive a sufficient supply of medicines, as well as information on access and availability. A review of medicines to be taken after transfer to the next episode of care should also be undertaken.

#### 9. Communicating medicines information

With the patient's consent, comprehensive, complete and accurate information should be transferred to the health care professionals responsible for continuing the patient's medication management.

#### 10. Evaluation of medication management

The hospital will evaluate the medication management components of the episode of care to ensure continuity of the patients' medication management has been achieved.

#### New episode of care

#### Leadership – Principle 1

hospital managers provide leadership to enable continuity in medication management

#### Responsibility – Principle 2

hospital managers recognise and assign **responsibility** for continuity in medication management

#### Accountability – Principle 3

hospital managers ensure health professionals are accountable for their role in medication management

#### Accurate Medication History – Principle 4

document accurate medication history:

> elective admission

> unplanned admission

#### **Medication Review and Reconciliation – Principle 5**

- > reconcile medication history with current medication chart
- > assess medication management
- > ongoing medication review and reconciliation

#### **Medication Action Plan – Principle 6**

- > identify medication management issues and goa
- > develop strategies to address the issues and goals

#### **Medicines Information – Principle 7**

- > provide verbal and/or written information to patient
- > assist patients to understand their medication

#### **Ongoing Access to Medication – Principle 8**

- review appropriateness of current medication
- > supply sufficient medication and advise how to obtain further supply

### Communicating Information – Principle 9

provide comprehensive and accurate information to next health care professionals

#### **Evaluation – Principle 10**

hospital managers evaluate continuity in medication management

#### Next episode of care

Figure 3: APAC guiding principles

### **APAC Milestones**

The Pharmaceutical Reform Agreement between the Australian and South Australian governments includes a set of milestones (Appendix One) which participating hospitals are required to meet when implementing the APAC guiding principles.

To assist hospitals attain these milestones, SA Health has supported hospitals participating in the reforms to recruit human resources, sufficient to raise the ratio of clinical pharmacists to beds to the national standard (Appendix Two) as referenced in the APAC guiding principles. This standard must be maintained as a minimum in order for hospitals to meet their obligations under the Agreement.

### Key Performance Indicators

The South Australian APAC key performance indicators (Appendix Three) were developed by SA Health to measure the impact of implementing the guiding principles. Where possible, these were aligned with existing national quality use of medicines indicators.

## Applicability

While the goal of this resource is to assist hospitals achieve continuity in medication management for all patients transitioning in and out of hospitals, it is recognised that there may be patients for whom compliance with the APAC guiding principles, such as provision of a medication discharge plan, is deemed clinically inappropriate; for example, accident and emergency patients suffering from minor trauma and patients who do not take regular medications.

Continuity in medication management applies to transfers between many different care settings: wards within one hospital; from an acute ward to a rehabilitation centre or hospice; or, when a patient admitted to hospital is discharged to their own home or residential care facility.

While many of the medication management activities are ideally performed by a pharmacist, other appropriately skilled health care professionals may be responsible for undertaking the task; for example, medical officers, nurse or midwife practitioners, nurses or midwives, nurse educators and appropriately trained and supervised students or technicians.

Some of the medication management activities undertaken by these health care professionals may include:

- > taking a complete and accurate medication history
- > reviewing and reconciling medication
- > supplying medicines information to the patient
- > communicating medicines information to the health care professionals responsible for the next episode of care.

For the purpose of the handbook, and ease of reading, the term patient has been used throughout. The term is intended to include consumer, client or other person, however titled, receiving health care. Where the term patient is used, it is also intended to read as patient and/or carer.

## 1. Leadership for Medication Management

## **Guiding Principle 1**

Hospital managers should provide leadership to ensure that the systems exist and resources are provided to enable medication management across the continuum of care.

## **Policy Statement**

Hospital managers and senior health care professionals acknowledge their duty of care to provide leadership in medication management in order to achieve optimal health outcomes for patients and the goals and objectives of the organisation.

Hospital managers and senior health care professionals promote the quality use of medicines and recognise that medication management requires consultation and collaboration to ensure safe therapeutic outcomes.

The evidence based APAC guiding principles to achieve continuity in medication management are the basis for addressing all aspects of the medication management cycle, relevant to the hospital's level of service.

Hospital managers acknowledge their responsibility to ensure sufficient and appropriate resources are available to support continuity in medication management.

## SA APAC Key Performance Indicator

#### SA APAC 1.1

There is a policy, procedure or guideline to define the roles of management, doctors, pharmacists, nurses/midwives, other health care professionals and patients in all steps of the medication management cycle.

## 2. Responsibility for Medication Management Guiding Principle 2

Hospital managers and health care professionals have a responsibility to participate in all aspects of medication management in partnership with patients.

## **Policy Statement**

Hospital managers and senior health care professionals acknowledge their role in the medication management pathway by ensuring procedures are in place so all staff understand their responsibilities, and how responsibilities are assigned for those processes not clearly associated with one health care profession.

Each person involved in the medication management cycle should be aware of their role, acknowledge responsibility for their role and assist others to participate in the cycle.

Where responsibility is delegated, hospital managers should ensure there are guidelines available.

Hospital managers should provide information to assist patients in understanding their responsibility in medication management.

## SA APAC Key Performance Indicators

#### SA APAC 2.1

There is a policy, procedure or guideline that outlines the responsibilities of health care professionals in all aspects of medication management, with delegation where appropriate.

#### SA APAC 2.2

There is written information provided to patients and/or their carers outlining their responsibilities in medication management.

## 3. Accountability for Medication Management

## **Guiding Principle 3**

Hospital managers and health care professionals are jointly and individually accountable for making sure that activities that support the continuity of medication management are implemented.

## **Policy Statement**

Each health care professional is individually and jointly accountable, with other team members, for ensuring continuity in medication management. This accountability cannot be delegated.

Hospital managers should include accountability for medication management in staff job and person specifications.

Hospital managers acknowledge their responsibility to develop competency based training and assessment of health care professionals in medication management.

## SA APAC Key Performance Indicator

#### SA APAC 3.1

There is a policy to include accountability for medication management in the job and person specifications of health care professionals.

## 4. Medication History

## **Guiding Principle 4**

An accurate and complete medication history should be obtained and documented at the time of presentation or admission, or as early as possible in the episode of care.

## Background

Adverse drug events are commonly caused by the lack of effective communication, particularly in the transition between the community and hospital settings.<sup>6</sup> On admission to hospital, up to 50% of patients have an incomplete medication list resulting in a medication not being administered during the hospital stay.<sup>7</sup> A medication history is a record of all the medications, including prescription, over-the-counter (OTC) and complementary medicines a patient is taking in the period prior to admission, and includes information about previous adverse drug events and allergies.

Junior medical staff are often responsible for obtaining and documenting the medication history and this may occur at a place and time which does not support accuracy (such as the emergency department and/or when patients are acutely ill).<sup>8</sup> Sources of information for the medication history under these circumstances may include:

- > a medication list generated by the patient's general practitioner (GP) which may be based on all prescriptions written by that doctor over a long period of time
- > the labels on medications accompanying the patient
- > identification of medications in a current dose administration aid
- > the medication chart or other documentation from a recent admission.

Almost half of GP referral letters include a medication list which is inaccurate for medication or dose.<sup>9</sup> Similarly, medicine labels and medication charts from previous admissions do not necessarily reflect a patient's current medication regimen accurately.

A complete and accurate medication history is the foundation for all decisions concerning medication management and assists patient care by reducing discrepancies in medication orders.<sup>10</sup> Optimally, this is achieved via a structured interview between a pharmacist or other appropriately skilled health care professional and the patient.

Many studies have identified the benefits of a pharmacist-obtained medication history in relation to accuracy and completeness over that obtained by other health care professionals.<sup>11-14</sup>

## Responsibility

The patient, hospital managers and health care professionals are each responsible for ensuring a complete and accurate medication history is obtained, confirmed and documented as early as possible in the admission.

### Procedure

Health care professionals should be skilled in obtaining a medication history, should consider all information sources and determine the complete and accurate list where discrepancies exist.

Patients should be encouraged to maintain a list of all their current medications, including recent changes, medications ceased or not being taken, medications taken only occasionally and over-the-counter and complementary medicines.

Ideally the medication history interview should be conducted by a pharmacist, but where this is not possible an appropriately skilled health care professional would conduct the interview.

Obtaining a complete and accurate medication history involves:

- > reviewing sources of information
- > interviewing the patient about their medication
- > documenting patient and medication information
- > assessing the patient's medication management.<sup>15</sup>

The interviewer should use open-ended questions, where appropriate, and document a complete list of the patient's medications including dosage, duration of therapy, the patient's perception of indication and effectiveness and a description of any adverse events or allergies.

Verifying the medication history with at least a second source, where appropriate, confirms that the information provided during the interview is supported.<sup>16</sup> With the patient's consent, details can be confirmed by family, carers, general practitioners, community pharmacists, residential care facilities or by physically reviewing the patient's medications.

The medication history should ideally be documented on a clearly identified form and filed in the medical record (for example adjacent the medication chart).

#### 1. Elective admissions

A complete and accurate medication history should be documented as part of the pre-admission process or, if this is not possible, on admission. Where patients are attending for a day procedure or investigation, and where a complete and accurate medication history is deemed not to be necessary, procedures should be in place to document relevant medications.

If attending a pre-admission clinic, patients should be encouraged to bring with them:

- > all of their current medicines (prescription, over-the-counter and complementary medicines)
- > a list of all their medicines
- > any other information that could inform the accurate recording of their medication history (for example warfarin book, repeat prescriptions).

If the pre-admission assessment is conducted by telephone, all the above items should be available as a resource for the patient.

Except where it is necessary to withhold medicines prior to surgery, patients should be advised to continue their current medication regimen, and any medication-related problems identified during the interview should be addressed. Information about when and for how long medicines should be ceased before a procedure must also be provided.<sup>3</sup>

The medication history taken in a pre-admission process should be confirmed and current medications reconciled on admission.

#### 2. Unplanned admissions

A complete and accurate medication history should be documented as early as possible after admission.

Because of the acute nature of unplanned admissions, and possible delay in accessing the patient's relevant medication information, it may take several interviews to document a complete and accurate medication history. Any medication-related problems identified during the interview should be reviewed as soon as possible.

## Medication history information

A medication history should ideally include:3,8,17

- > patient details
- > date and time of interview
- > name, designation and contact details of the person who recorded the history.
- > a list of medications and the source of the information:
  - medicine (active ingredient(s) and/or brand name, strength, and dose form)
  - dose, route and administration frequency (as actually taken by the patient)
  - indication as reported by the patient
  - recently changed and ceased medications, including the reasons for change or discontinuation
  - when started/duration of therapy
  - include all prescription and non-prescription (over-the-counter and complementary) medicines and those taken regularly and intermittently
  - social drug use
  - vaccination history.
- > information about previous adverse drug events and allergies should be documented on the medication history form, medication chart, hospital alert sheets and hospital electronic system, where relevant, and should include:
  - active ingredient(s) of specific medicine, and brand name where relevant
  - type of reaction
  - when it occurred
  - how it was managed
  - how long after exposure to the medication the reaction developed
  - whether it was confirmed by a health care professional.
- > name of patient's usual general practitioner and community pharmacy
- > assessment of patient's medication management:<sup>15</sup>
  - who is responsible for patient's medication for example, carer
  - patient's understanding of English and ability to read and comprehend labels and directions
  - patient's perceived effectiveness of the medication
  - medication compliance and need for dose administration aids
  - issues that may impact on the use of medicines for example, swallowing or dexterity difficulties
  - medication administration technique and type of device for example, inhalers, eye drops, insulin delivery device
  - storage of medicines.

## Checklist

Where appropriate, a checklist of questions should be used in the interview to ensure the patient is asked specifically about, for example:<sup>8</sup>

Non-prescription medicines e.g. antihistamines	Aspirin, NSAIDS, pain relief
Sleeping tablets	Herbal preparations, vitamins, natural therapies
Eye, ear or nose drops/sprays	Regular injections
Drugs for gastric reflux, heartburn or indigestion	Oral contraceptives, hormone replacement therapy
Patches	Other people's medications
Inhalers, puffers, sprays	Medications stored in the refrigerator
Creams or ointments	Alcohol
Drugs for constipation or diarrhoea	Social drugs
Sublingual tablets or sprays	Smoking

### Communication

To verify the documented medication history is complete and accurate, the person responsible for recording the information may need to contact the patient's primary health care professionals, such as the general practitioner, community pharmacist or residential care facility staff. The process should include:

- > obtaining consent from the patient, where possible
- > contacting the general practitioner, community pharmacy, other hospital or residential care facility by telephone or fax to obtain an up-to-date medication list
- > where it is not possible to directly obtain patient consent and the information is critical to the treatment options for the patient, it is appropriate for the person recording the medication history to contact the primary health care professional.

#### Resources

A structured medication history form is a useful tool to support accurate documentation and should be filed adjacent the medication chart.

The standard formats for recording the medication history, and adverse drug reactions and allergies should be used in all places where these are documented, including:

- > pre-admission clinic assessment
- > emergency department admission
- > clinical/care pathways
- > discharge summaries.

Template examples (Appendix Four)

- > MedMAP<sup>®</sup> FMC, RGH, TQEH
- > Patient Medication History Form RAH

## SA APAC Key Performance Indicators

#### SA APAC 4.1

There is a policy, procedure or guideline for documenting the medication history, including use of a standard form (for example, Medication History Form).

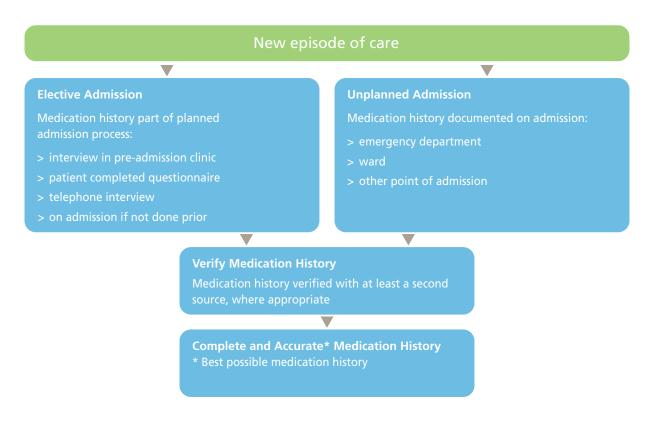
#### SA APAC 4.2

Percentage of inpatients that has a complete and accurate list of their current medications (including over-the-counter and complementary medications) documented and verified within a day of admission.

#### SA APAC 4.3

Percentage of inpatients that has a correctly completed record of prior adverse drug reaction (ADR) and allergy documented within a day of admission.

## Medication History Pathway



## 5. Medication Review and Reconciliation

## **Guiding Principle 5**

From the early stages and throughout each episode of care, current medicines and other therapies should be assessed to ensure the quality use of medicines, which means selecting management options wisely, choosing suitable medicines if a medicine is considered necessary, and using medicines safely and effectively.

## Background

A review of an inpatient's medications includes assessment of their complete list of current medications to ensure safe and appropriate dosage administration and to optimise medicine therapy and patient outcomes. The review follows an accurate medication history and provides an opportunity to identify the need for further clinical pharmacy activities including therapeutic drug monitoring, assessment and management of suspected adverse drug reactions and patient education. The aim is to optimise the patient's medicines by ensuring that the patient receives the most appropriate medicine for their medical conditions. This includes ensuring that the most appropriate dose, dosage form, frequency and route of administration is chosen, that the timing of dosage and the duration of therapy is appropriate and that medicine-related problems are minimised.<sup>15</sup>

Medication review should be undertaken by an appropriately skilled health care professional (such as a pharmacist or medical officer) within 24 hours of hospital admission and ideally on a daily basis thereafter. The frequency of review is determined by the acuity or clinical risk of the patient; clinically unstable patients require daily review, as a minimum.<sup>18</sup>

The process of medication review commences on admission with reconciliation of the medication history and the medicines currently prescribed. Medication reconciliation occurs at multiple stages of the patient admission and is the process of comparing the up-to-date and accurate medication list with the prescribed list, taking into account any discrepancies, changes, deletions or additions. The purpose of medication reconciliation is to ensure patients receive all intended medicines and that errors of transcription, omission, duplication of therapy, and drug-drug and drug-disease interactions are avoided.<sup>19</sup>

Ongoing medication review is a dynamic process that builds on the reconciliation process and occurs in the context of the patient's ongoing care plan. Regular medication review provides a means to detect discrepancies in the prescribing, ordering or administering of medicines, as they account for a significant number of medication errors.

Common examples of these errors include:

- > omissions
- > drug prescribed when patient has a known allergy to the drug
- > sustained release form not specified
- > wrong or ambiguous dose
- > dose absent
- > wrong or unclear frequency
- > frequency absent
- > medication continued when it is no longer indicated
- > duplication.<sup>20</sup>

Potential benefits associated with medication review and detection of drug related problems include reduced adverse drug events, reduced length of stay, reduced probability of readmission and reduced drug costs.<sup>21</sup>

## Responsibility

It is the responsibility of each organisation to maintain procedures that ensure medication reconciliation and ongoing medication review is performed for every admitted inpatient.

Appropriately skilled health care professionals (ideally pharmacists) are responsible for ensuring the safe and effective use of medicines for admitted inpatients by the processes of medication reconciliation and regular medication review.

### Procedure

The health care professional undertaking medication reconciliation and ongoing medication review should be competent in the processes of medication review and possess sound therapeutic knowledge and effective communication skills.

#### 1. Medication Reconciliation

The first stage of the medication review process is medication reconciliation. The reconciliation process involves ensuring that the medicines and doses that are currently prescribed for the patient are correct. This may not mean that they will be identical to those documented in the medication history as intentional changes are frequently made to patient's medicines on admission to hospital.

#### (a) Reconciliation Process

The reconciliation process occurs on admission, during the inpatient stay and on discharge from hospital. It involves identifying any discrepancies between the confirmed medication history and the current medicines and acting on the information accordingly.

- > On admission: Involves a comparison of the list obtained during the medication history with the list of medicines prescribed on admission. This assumes the medication history process has been completed and provides an accurate medication list (verified with secondary sources as appropriate) to serve as a comparator.
- > During the inpatient stay: Checking that the confirmed medication history and current medicines are accurately transcribed for every transition the patient makes within the hospital and when new medication charts are written.
- > On discharge: Checking that both the medicines ordered and the medication list in the discharge summary match the discharge plan and the medicines being taken at the point of discharge; reviewing the medication history to check that any medicines withheld on admission have been re-initiated where appropriate; and that any changes have been documented.

#### (b) Documentation

It is critical that information assembled during reconciliation be appropriately communicated. Any discrepancies or changes that have been made to the patient's medicines must be documented and dated for the benefit of other health care professionals involved in managing the patient's medicines. At the point of discharge, it is important to ensure that the reconciled medicines are accurately listed in the discharge summary with the reasons for any changes between admission and discharge. Examples of changes might include:

- > when a medicine has been stopped, started or the dose of the medicine has been changed, and for what reason
- > the intended duration of treatment for therapies such as antibiotics and short course corticosteroids.

#### 2. Ongoing Medication Review Process

The ongoing review process is undertaken by the relevant health care professional at a frequency determined by the acuity of the patient. The patient's medical record is reviewed in conjunction with the medicines prescribed on the medication chart. Recent consultations, pathology results and investigations, treatment plans and daily progress should be taken into account when determining the appropriateness of current medicine orders and when planning patient care.

All current and recent medicine orders should be reviewed. These may include routine medicine orders, variable dose medicines, intravenous therapy, single dose medicines, anaesthetic and operative records, epidural medicine or other analgesics.

Components of the medication review process include:

- > Ensuring there is a clinical need for continuing therapy with each medicine by confirming the medicine order is appropriate with respect to:
  - patient's previous medicines
  - patient-specific considerations; for example, age, renal function, hepatic function, disease state or pregnancy
  - medicine dose and dosage schedule
  - route, dosage form and method of administration.
- > Identifying medicines to which the patient may be sensitive (including allergies and previous adverse drug reactions), discussing with the prescriber the need for these medicines, and recommending an alternative, if appropriate.
  - If the prescriber wishes to continue treatment with the suspected drug, details of the discussions with the
    prescriber should be fully documented in the patient's medical record.
- > Checking all medication charts for duplications or contraindications.
- > Ensuring medicines have not been inadvertently omitted.
- > Detecting and managing medicine interactions.
- > Ensuring administration times are appropriate, for example with respect to ward regimens, food, other medicines and procedures.
- > Checking all doses ordered are administered according to the prescribed dosing schedule.
- > Ensuring all medicine orders clearly indicate the date and time at which administration is to commence.
- > Ensuring the duration of administration is appropriate, particularly for drugs commonly used in short courses, such as antibiotics and analgesics.
- > Checking suitability of the route of administration and ability for dosage form to be administered, with respect to issues such as swallowing difficulties; naso-gastric tubes; availability of oral solutions.
- > Ensuring the medicine order is cancelled in all sections of the medication chart when it is intended to be ceased.
- > Following up non-formulary medicine orders and recommending a formulary equivalent where appropriate.
- > Ensuring appropriate monitoring is implemented and following this up to determine whether the medicine has been achieving the goals of therapy.
- > Reviewing infusion orders in regards to concentrations, compatibility, rate and clinical targets; for example, blood sugar levels and blood pressure.
- > Reviewing medicines for cost-effectiveness.
- > Endorsing or annotating orders comprehensively with information to minimise the risk of misinterpretation:
  - including generic names, brand names (especially for warfarin and combination products), allergies and adverse drug reactions, administration times in relation to food, reconstitution, administration instructions (such as dilution / flow rates for intravenous infusions).
- > Ensuring orders are comprehensive and unambiguous, that appropriate terminology is used and that medicine names are not abbreviated.
- > Checking that the medicines are prescribed in accordance with hospital policies and guidelines and legal requirements.

- > Ensuring all necessary medicine is ordered; for example, current medicines, premedications, prophylactic treatment.
- > Ensuring all necessary medicine is available.

Consultation regarding suggested and necessary changes must be undertaken with the relevant health care professional and the patient as soon as practical. This may occur during the medication review process, or at arranged times such as medical ward rounds. Consultation and interventions should be documented in the patient's medical record and pharmacy records where appropriate, including where the prescriber elects not to action a recommendation.

Once the review has occurred, it needs to be documented on the patient's medication chart. The reviewer should sign the 'Pharmaceutical Review' signoff box on the National Inpatient Medication Chart (NIMC) to indicate that the review has been completed.

The ongoing assessment should be a collaborative process between health care professionals. Feedback from the patient should be included with observations from health care professionals to determine whether:

- > there are any new adverse medicine events (especially intolerable side effects)
- > the expected response for a medicine is achieved, or if no response, the medicine is reviewed
- > clinical factors are affecting the response, such as other diagnoses or nutritional status
- > lifestyle factors such as diet/smoking are affecting medicine response
- > the dose, frequency or duration of treatment should be modified
- > the patient is persistently refusing medicines.

### Communication

Discrepancies, changes, additions or deletions to the medicines regimen that are made during either the reconciliation process or ongoing medication review need to be effectively communicated with the patient, medical officer and other relevant health care professionals and, as appropriate, documented in the patient's medical record. Management of an inpatient's medicines relies on the accurate transfer of this information.

#### Resources

Forms, such as the MedMAP® (Appendix Four), are designed for inclusion in the patient's medical record and include a sign-off for the "Reconciliation Pharmacist" to document that the initial medication reconciliation has been completed. In addition, the MedMAP® form includes a section for documenting progress and changes to the patient's medications that occur as a result of the medication review process.

The Australian Commission on Safety and Quality in Health Care (the Commission) released a National Medication Management Plan (MMP) in October 2010. It is a standardised form to record the medication history and use in the medication review and reconciliation process. The MMP and user guide are available from the Commission's website: http://www.safetyandquality.gov.au/internet/safety/publishing.nsf/Content/PriorityProgram-06\_MedRecon

## SA APAC Key Performance Indicators

#### SA APAC 5.1

There is a policy, procedure or guideline for conducting a medication review, by a pharmacist and/or medical staff.

#### SA APAC 5.2

Percentage of patients reviewed by a pharmacist within a day of admission.

#### SA APAC 5.3

Percentage of admitted days that patients receive medication review by a pharmacist.

#### SA APAC 5.4

Percentage of patients with an INR result >4.0 that have had their dosage adjusted or reviewed prior to the next warfarin dose.

#### SA APAC 5.5

Percentage of patients with a toxic or sub-therapeutic aminoglycoside concentration that have had their dosage adjusted or reviewed prior to the next aminoglycoside dose.

### Medication Review and Reconciliation Pathway

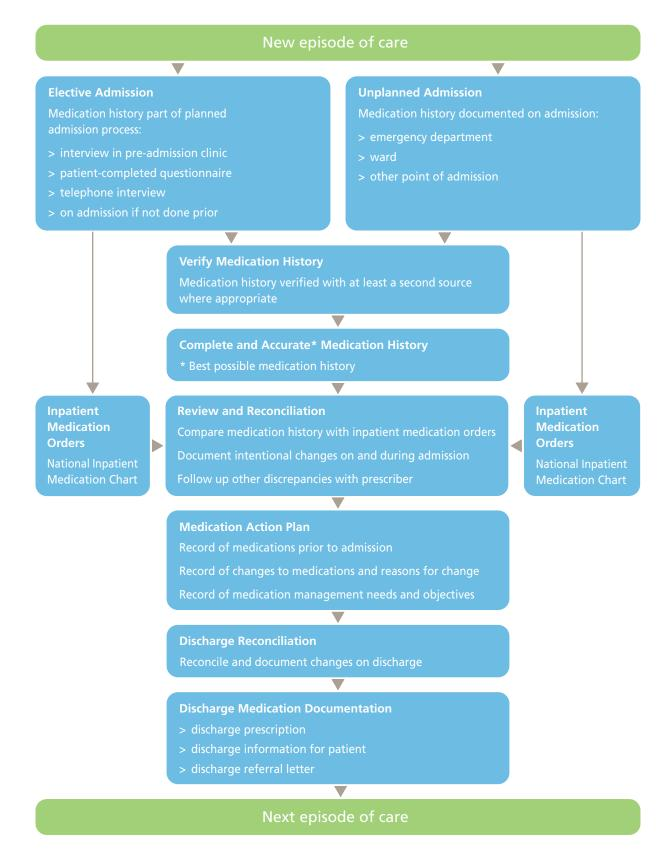


Figure 4: Medication review and reconciliation pathway

## 6. Medication Action Plan

## Guiding Principle 6

- A Medication Action Plan should:
- > be developed with the patient and relevant health care professionals as early as possible in the episode of care
- > form an integral part of care planning for the patient
- > be reviewed during the episode of care and before transfer.

## Background

The Medication Action Plan (MAP) is a 'working' document<sup>3</sup>; individualised and contemporary. It outlines the agreed goals, objectives and outcomes of a patient's medications, including strategies to manage them.

It is intended to be used by and shared among all health care professionals and the patient. At each episode of care it should be reviewed and updated.

The plan evolves from Guiding Principles Four and Five (medication history and medication review) and informs Guiding Principle Seven (supply of medicines information to patients). Action plans designed for specific disease states, for example heart failure, diabetes and asthma, form a component of the MAP. The plan should be considered within the framework of the patient's overall medication management strategy.

## Responsibility

In collaboration with the patient, appropriately skilled health care professionals are responsible for initiating and maintaining a MAP.

Patients are responsible for managing their medication in accordance with the plan.

Hospital managers are responsible for providing guidelines for who creates the MAP, who is authorised to modify it and at what stage the plan is formally reviewed.

## Procedure

The MAP should be initiated or reviewed at the time of the medication history interview and evolves as medication management problems are identified and addressed, and goals achieved.

The patient is integral to the plan, identifying or being made aware of problems and collaboratively setting goals and actions. The patient is also involved in nominating the health care professional(s) who should receive a copy of the MAP.

In addition to patient identification and general information, the essential activities associated with the MAP for an individual patient are:<sup>15</sup>

- > Interpreting patient-specific data:
  - Reviewing and recording relevant data; for example, co-morbidities, allergies, laboratory results and dose with respect to age, renal and hepatic function, and route of administration.
- > Identifying medication-related issues:
  - Documenting actual and potential issues arising from the patient-specific data, for example:
    - medications with no indication, and conditions which are currently untreated
    - inappropriate medication, dose and/or schedule
    - therapeutic duplication
    - clinically significant interactions (drug-drug, drug-disease).
  - Prioritising actions with regard to the significance, severity and urgency of each identified issue.
- > Establishing and assessing therapeutic goals:
  - Identifying achievable goal(s) for each condition.
  - Evaluating therapeutic options with regard to efficacy, safety, availability, cost, patient preference, level of evidence, risks and benefits and the planned therapeutic goal.
  - Identifying the person responsible for each action described in the plan.
- > Monitoring patient outcomes:
  - Using a methodical approach to monitor outcomes, including expected and unexpected outcomes.
  - Establishing the frequency of monitoring, taking into account the acuity of the patient, the complexity of therapy, timeframe for intended outcome and potential side effects associated with therapy.
- > Documenting outcomes:
  - Documenting outcomes when goals are achieved.
  - Setting and documenting new goals when desired outcomes are not achieved.

Information about the management of ongoing issues identified in the Medication Action Plan should be provided to the patient and other health care professional(s) on transfer of care.

A copy of the MAP should be retained in the patient's medical record.

### Communication

The Medication Action Plan should be communicated to the person(s) responsible for each action in the plan, in a format that is relevant to the recipient. This may include the patient, general practitioner, community pharmacist, residential care facility and/or other health care professionals.

#### Resources

A structured and consistent format for documenting the Medication Action Plan is a valuable resource that can be accessed and actioned by health care professionals involved in the patient's care. In some facilities this action plan may form part of the medication history and reconciliation document, or be documented in the case notes.

Template examples:

- > MedMAP<sup>®</sup> (Appendix Four)
- > Asthma Action Plan (Appendix Five)

## SA APAC Key Performance Indicators

#### SA APAC 6.1

There is a policy, procedure or guideline to address who creates the Medication Action Plan, who is authorised to modify the plan and at what stage the plan is formally reviewed.

#### SA APAC 6.2

Percentage of patients prescribed salbutamol on discharge that are given a written action plan for acute exacerbations of respiratory disease, and a copy is communicated to the primary care clinician.

**Note:** Whilst it is acknowledged that other bronchodilators are in use, to simplify audit data collection the agent most commonly prescribed (at the time of writing), salbutamol, has been incorporated into this KPI.

## 7. Supply of Medicines Information to Patients Guiding Principle 7

Before patients transfer to another health care provider, they will receive sufficient information, in a form they can use and understand, to enable them to safely and effectively use all medicines in accordance with the agreed Medication Action Plan.

## Background

Appropriate education and provision of information to patients about their medicines is essential to encourage safe and effective medication use. This may include the supply of a current medication profile, counselling, consumer medicine information (CMI), identification of the requirement for, and provision of, dose administration aids or home medicines reviews. While education of the patient may occur at any time during a hospital admission or consultation, a current medication profile is best prepared and explained before the patient is transferred, taking into account any changes that have been made during the course of the encounter. Patients should be encouraged to take their current medication profile with them when visiting other health care professionals.

The aim of medication counselling is to provide comprehensive information and education to patients to ensure safe and appropriate use of their medicines in order to optimise therapeutic outcomes.<sup>15</sup> Medication education should be performed by an appropriately skilled health care professional.

Medication counselling prior to discharge improves patient outcomes<sup>22</sup>; in particular, a reduction in preventable adverse drug events,<sup>23</sup> medical visits and hospital re-admissions.<sup>23, 24</sup> Patients' medication knowledge and adherence improves when counselled about their medications by pharmacists.<sup>24, 25</sup>

## Responsibility

Appropriately skilled health care professionals, preferably pharmacists, are responsible for providing sufficient medicines information and education to patients to ensure their safe and effective use.

## Procedure

Patients should receive verbal counselling and written information to support their medication management. The information provided should be user-friendly and where possible, provided in a concise package. For admitted patients, their understanding of medications and retention of information is optimised if education occurs on an ongoing basis during their hospital stay as well as immediately prior to discharge. Follow-up education after discharge, as part of a home medicines review (HMR), can further consolidate patients' understanding of their medications.

The needs of patients who are visually or cognitively impaired or from culturally and linguistically diverse backgrounds should be addressed.<sup>3, 15</sup> It is important that the key medicine-related issues are communicated and that privacy and confidentiality issues as well as the patient's personal wishes are considered.<sup>15</sup>

#### 1. Medicines Information for Patients

Medicines information may be provided in the form of industry prepared Consumer Medicines Information (CMI) or in some cases, locally prepared patient medication information for specific medicines or indications.<sup>8</sup> Provision of medicines information is particularly relevant to newly commenced medication.

#### 2. Medication Profile

A medication profile is intended to improve patients' knowledge and understanding of their medication by providing essential information to assist with safe administration. Changes made to patients' medications should be highlighted to address any potential confusion that may arise. Different names for medications can also lead to confusion for patients and potential for medication error. Particular care should be taken to ensure the patient has a good understanding of their medications' generic and brand names as well as the names of common alternate brands, especially if a different brand is supplied compared to that which is normally used by the patient.

General information that should appear on the medication profile includes:

- > date
- > hospital pharmacy identification and contact number
- > name of the pharmacist who prepared the medication profile
- > general advice on appropriate storage of medications.

Patient specific information that should appear on the medication profile includes:

- > patient's name and hospital identification number
- > patient's adverse drug reactions and allergies, including their description.

Medication specific information that should appear on the medication profile includes:

- > generic medication name and common brand name(s)
- > form and strength
- > indication
- > dose, route and administration schedule
- > special instructions pertaining to medications (for example, advisory and cautionary advice)
- > common side effects that may occur
- > potential interactions
- > details of changes made to medicines including those newly started, those stopped, and those with changed dose or dosage forms.

Other information, where relevant, that should be provided in either verbal or written format includes:

- > how long treatment with each medication is expected to continue (for example, ongoing, short-term)
- > instructions on reducing/ceasing therapy
- > information on the availability and future supply of medicines, including supply of repeat prescriptions
- > specific storage information (for example, refrigeration)
- > safe ways to dispose of medications (for example, patches)
- > special instructions about missed doses
- > specific instructions for certain forms of administration (for example, eye drops)
- > information on monitoring requirements (for example, need for specific follow up tests and when and where to get them done).

#### 3. Supporting Information

**Medication costs** – information on the costs, availability and future supply of medicines, including supply of repeat prescriptions where applicable, should be provided. Pamphlets detailing the Pharmaceutical Benefits Scheme should be available to patients where required. Patients should also be informed about any entitlements they may be eligible for and an explanation of the PBS Safety Net.<sup>3, 8</sup>

**Medication monitoring aids** – where appropriate, monitoring aids (for example, warfarin book, diabetes sugar level record) should be provided with education.<sup>3, 8</sup>

**Dose administration aids (DAA)** – where relevant, patients should be provided with sufficient education to safely and effectively manage the use and administration of their medications from a DAA (for example, dosette or blister pack). This should include education on how to pack a DAA in the case of a dosette. The medication regimen for medicines included in the DAA should be documented on the DAA backing sheet. A list of those medications that are not included in the DAA should also appear on the backing. A medication profile should be provided to assist the patient in the continued preparation of their dosette. Where it is not possible for a patient to be responsible for the preparation of a dosette, then appropriate liaison with the patient and the patient's community pharmacy should follow to ensure that the patient's medications are correctly packed into a DAA and available for use on discharge.

**Medication Management Reviews** – if a medication management review is required (for example, home medicines review), information should be provided to the patient about what it entails and how to arrange a review. <sup>3, 8</sup>

### Communication

Medicines information that is provided to patients in one care setting becomes a source of medication history in the next care setting. To ensure continuity between different care settings, patients should be encouraged to share medicines information that has been provided to them (for example, a medication profile) with other health care professionals. Appropriate communication between health care professionals (with the patient's consent) is essential in ensuring that the correct information is obtained in every setting and that the patient's medication list is maintained as a current and accurate reflection of their medications which may be used by all parties.

### Resources

Examples of patient medicines information are listed below (Appendix Five).

- 1. Medicines Information for Patients
- > Industry prepared CMI
- > Locally prepared patient medication information (for example, alendronate information sheet, omeprazole pamphlet, warfarin book)
- 2. Medication Profile
- > Printed profiles (for example, MedProf<sup>®</sup> program)
- > Handwritten medication cards
- 3. Supporting Information
- > PBS pamphlets
- > Warfarin monitoring (in book)
- > DAA backing for dosettes or blister packs

In order to provide accurate and up-to-date medicines information to patients, current and practical resources need to be readily accessible in clinical practice areas in hospitals. Needs-based continuing education programs should also be in place.<sup>3</sup>

## SA APAC Key Performance Indicators

#### SA APAC 7.1

There is a policy and procedure for providing patients with written information for hospital-initiated medications that are to be continued post discharge.

#### SA APAC 7.2

Percentage of hospital inpatients that received appropriate verbal counselling and/or written information about their medicines prior to discharge.

#### SA APAC 7.3

Percentage of patients commenced on warfarin during their admission that received counselling and written drug information prior to discharge.

## 8. Ongoing Access to Medication

## **Guiding Principle 8**

Patients should receive sufficient supplies of appropriately labelled medicines (with the active ingredient name and brand name displayed) and information about how to obtain further supply of medicines to support their Medication Action Plan.

## Background

Supply of medicines is usually undertaken by pharmacists or other authorised health care professionals (for example, medical officers or endorsed rural nurses).

Reviewing access and availability of medicines for patients transferring to another care setting is an essential part of a health care professional's role, and should take into account therapeutic goals and economic considerations.<sup>3, 15</sup> Patients require sufficient supply of medication until they are able to obtain a further supply, or to finish a course of treatment.

The correct medicine should be selected and clearly labelled according to legislative requirements, and supplied in sufficient quantity to ensure continuity in medication management.

## Responsibility

Hospital managers are responsible for developing appropriate systems for the supply of medication to patients at discharge to ensure continuity of care between hospital and the community.<sup>26</sup>

Health care professionals are responsible for supplying sufficient quantity of medication until patients are able to obtain further supply.

Patients should have an understanding of how and where to access further supply of medication to maintain the goals of their medication action plan.

## Procedure

Discharge prescriptions should be written to allow sufficient time for a pharmacist or other health care professional to review the prescription, dispense the medicines, prepare information for the patient, and provide counselling. The medicines should be clearly labelled in accordance with current legislation.

#### 1. Prescription Review and Reconciliation

A medication review should be conducted to ensure the medications are appropriate, judicious and safe in accordance with the medication action and discharge plans.<sup>17</sup>

A pharmacist or other appropriately skilled health care professional should reconcile the discharge medications against the medication history and current medication charts and alert the prescriber to any discrepancies. All changes should be documented on the prescription and in the patient's medical record.

The procedures for medication reconciliation and review are outlined under guiding principle five.

#### 2. Ongoing access

Before transferring to the next episode of care, patients should receive sufficient supply of their medicines to ensure continuity in their medication regimen. Patients should also receive information about how to obtain further supplies and the likely cost of their medicines.

When determining ongoing access and availability of medications, the health care professional should consider:

- > whether the patient has sufficient supply at home
- > the therapeutic goals of/for the patient
- > PBS/RPBS applicability
- > where the patient lives for example, in rural or remote area
- > whether the medicine is only available through the hospital, including being manufactured by the hospital, via the Special Access Scheme, or for compassionate use
- > whether the medicine is part of a clinical trial
- > the cost of the medicines for the patient
- > whether the patient requires a dose administration aid (DAA), and if so, make arrangements for ongoing management.

To support continuity in medication management, accurate information about the patient's medication should be communicated to the next health care professional in a timely fashion, as outlined under guiding principle nine.

#### 3. Appropriately labelled medicine

Medicines should be supplied in packaging that is

- > easily distinguishable
- > clearly labelled (including batch number, expiry date and storage conditions, where relevant)
- > suitable for the patient's vision, literacy and dexterity (for example, use of childproof containers).

# Communication

Communication between the health care professional and the patient is essential to ensure the patient has ongoing supply of their medication.

To avoid specific supply difficulties, it may be necessary for communication between health care professionals before the patient is discharged.

To ensure ongoing supply, accurate information about the patient's medication regimen and any changes made during the admission, should be communicated to the patient's primary health care professionals, such as the general practitioner and community pharmacist. Where possible, consent should be obtained from the patient.

# SA APAC Key Performance Indicators

#### SA APAC 8.1

There is a policy, procedure or guideline for reviewing medication management issues, including ongoing access to medication, prior to discharge.

#### SA APAC 8.2

Percentage of discharge prescriptions reviewed and reconciled by a pharmacist prior to dispensing.

# 9. Communicating Medicines Information

# **Guiding Principle 9**

When a patient is transferred to another episode of care, the transferring health care professional(s) should supply comprehensive, complete and accurate information to the health care professional(s) responsible for continuing the patient's medication management in accordance with their Medication Action Plan.

# Background

Current information about a patient's medication management is essential for ongoing continuity of care. Comprehensive, timely and accurate medication management information must be supplied by the current health care professional to the patient's next health care professional on transfer or discharge. The interface between hospital and the community often contributes to medication errors and adverse events.<sup>27-29</sup> Appropriate communication of information will enable the patient and subsequent health care professionals to continue the safe and effective management of their medications.

Communication between health care settings is frequently poor, and is a contributing factor to medication related adverse events and unintended hospital re-admissions.<sup>18</sup> Factors contributing to poor or inaccurate communication include:

- > lack of awareness of the roles of hospital and community health care teams to the patient's care
- > increasing pressure on discharge planning with reduced length of stay and early time of discharge
- > multiple changes to patient's medicines during an episode of care.

Discrepancies commonly occur between discharge prescriptions, transfer letters and separation summaries. Verification of information is an important step prior to transfer to the next health care setting.

# Responsibility

Health care professionals are responsible for communicating comprehensive and accurate information about a patient's medication management to the next health care professional(s).

The patient is responsible for nominating the health care professional(s) who should receive the information.

Hospital managers are responsible for ensuring availability of appropriate processes and procedures for timely transfer of the information.

# Procedure

Accurate and comprehensive information should be presented in a format that is relevant to the recipient and transferred in a timely manner in accordance with the patient's needs.

Transfer between episodes of care may refer to many different care settings: for example, wards within a hospital; between hospitals; discharge from an acute setting to a rehabilitation centre or hospice; or, when a patient admitted to hospital is discharged to their own home or residential care facility.

The information provided on transfer should include:

- > a verified list of the patient's current medicines reconciled with medicines taken prior to the episode
- > changes to medicines during the episode and reasons for change, including new or ceased medicines and dose changes
- > monitoring and management of medicines
- > details of problems identified during the episode, including adverse events
- > specific needs for medication management; for example, dose administration aids.

When transferring to primary care, information should also include the following:

- > Health services organised for follow-up post-discharge; for example hospital in the home and post-discharge medication liaison services for patients at high risk of medication misadventure.
- > If there is a recommendation for future Home Medicines Review or Residential Medication Management Review this should be communicated to the patient and other relevant health care professional(s).
- Information in the discharge summary should be communicated to the relevant persons responsible for actioning the items in the medication action plan, and may include: patient; general practitioner; community pharmacist; other health care professional; and residential care facility.

#### Resources

The method of information transfer is dependent on the next episode of care and could include:

- > patient's medical record
- > hard copy separation summary, nursing/midwifery discharge letter
- > electronic transfer for example, OACIS separation summary
- > email or facsimile transfer
- > electronic health records.

When transferring information, patient consent, confidentiality and privacy issues must be considered in accordance with guidelines and legislation.

OACIS Separation Summary Template example (Appendix Four).

# SA APAC Key Performance Indicators

#### SA APAC 9.1

There is a policy, procedure or protocol supporting provision of a complete and accurate discharge summary to relevant health care professionals.

#### SA APAC 9.2

Percentage of discharge summaries that document an accurate medication list and the reasons for all medication therapy changes from medications taken prior to admission.

# 10. Evaluation Guiding Principle 10

The transferring hospital is responsible for evaluating the extent to which continuity of patients' medication management has been achieved.

# Background

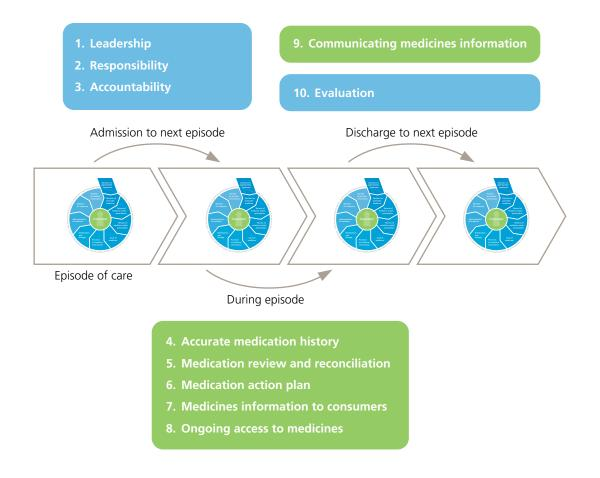
The guiding principles were developed to facilitate continuity in medication management by promoting a consistent and standard approach across all health care settings and health care providers. The principles comprise hospital organisational requirements in leadership, responsibility and accountability, and the specific activities to be undertaken by health care professionals.

Continuity in medication management is achieved when a series of medication management cycles are linked with information transfer between the cycles (Figure 5).

Continuity refers to transfers within a facility as well as transfer from one care setting to another.

Evaluating the medication management component of selected or sampled episodes of care is necessary to demonstrate that continuity has been achieved.

# APAC Guiding Principles and Continuity in Medication Management



#### Figure 5: Continuity between episodes of care

### Responsibility

It is the responsibility of the transferring hospital to evaluate continuity in medication management from the perspectives of the patient, health care professional and the hospital.

### Procedure

The methodology for evaluating continuity in medication management is outlined in the key performance indicators document 'Continuity in medication management. South Australian APAC key performance indicators for hospitals participating in pharmaceutical reform' (Appendix Three).

Data is to be collected annually and reported to SA Health.

#### Resources

Evaluation resources (Appendix Three)

- > SA APAC Key Performance Indicators for Continuity in Medication Management.
- > Template for reporting the key performance indicators.

# SA APAC Key Performance Indicators

Key performance indicators to evaluate continuity in medication management from the hospital perspective:

- > Leadership 1.1
- > Responsibility 2.1, 2.2
- > Accountability 3.1
- > Policies and procedures 4.1, 5.1, 6.1, 7.1, 8.1, 9.1

Key performance indicators to evaluate continuity in medication management from a health care professional perspective:

- > Accurate medication history 4.2, 4.3
- > Medication review and reconciliation 5.2, 5.3, 5.4, 5.5
- > Medication action plan 6.2
- > Medicines information for the patient 7.2, 7.3
- > Ongoing access to medication 8.2
- > Communicating changes in medication management 9.2

#### SA APAC 10.1

Percentage of patients satisfied with the information they received about their medications while in hospital.

# References

- 1. Commonwealth Department of Health and Ageing. National Medicines Policy, Canberra. 2000.
- 2. Commonwealth Department of Health and Ageing. Guiding principles to achieve continuity in medication management. PowerPoint presentation available from: <u>http://www.health.gov.au/internet/main/publishing.nsf/</u> <u>Content/nmp-guiding</u>
- 3. Australian Pharmaceutical Advisory Council. Guiding principles to achieve continuity in medication management. Commonwealth Department of Health and Ageing, Canberra. 2005.
- 4. Stowasser D, Stowasser M, Collins D. A randomised control trial of medication liaison services patient outcomes. J Pharm Pract Res 2002;32(133-40).
- 5. Spurling L. A medication liaison service: a community based approach (Master in Clinical Pharmacy thesis). Adelaide: University of South Australia. 2001.
- 6. Australian Council for Safety and Quality in Health Care. Second National Report on Patient Safety; Improving Medication Safety. 2002.
- 7. Stowasser D, McGuire T, Petrie G, Lauchlan R, Collins D. Information quality: a major consideration in the development of medication liaison services. Aust J Hosp Pharm 1997;27(5):362-6.
- 8. Queensland Health Medication Management Services. Medication Management Manual. Queensland Health, Queensland. 2003.
- 9. Carney S. Medication accuracy and general practitioner referral letters. Intern Med J 2006;36:132-4.
- Murphy EM, Oxencis CJ, Klauck JA, Meyer DA, Zimmerman JM. Medication reconciliation at an academic medical center: Implementation of a comprehensive program from admission to discharge. Am J Health-Syst Pharm 2009;66:2126-31.
- 11. Nester TM, Hale LS. Effectiveness of a pharmacist-acquired medication history in promoting patient safety. Am J Health-Syst Pharm 2002;59(22):2221-5.
- 12. Carter MK, Allin DM, Scott LA, Grauer D. Pharmacist-acquired medication histories in a university hospital emergency department. Am J Health-Syst Pharm 2006;63:2500-3.
- 13. Gurwich EL. Comparison of medication histories acquired by pharmacists and physicians. Am J Hosp Pharm 1983;40:1541-2.
- 14. Reeder TA, Mutnick AH. Pharmacist versus physician-obtained medication histories. Am J Health-Syst Pharm 2008;65:857-860.
- 15. SHPA Committee of Specialty Practice in Clinical Pharmacy. SHPA standards of practice for clinical pharmacy. J Pharm Pract Res 2005;35(2):122-46.
- 16. NSW Therapeutic Advisory Group. Indicators for Quality Use of Medicines in Australian Hospitals. 2007.
- 17. APAC Working Group. Continuity in medication management. South Australian APAC key performance indicators for hospitals participating in pharmaceutical reform. SA Health. 2007.
- 18. Western Australian Department of Health. Pharmaceutical Review Policy Delivering a Healthy WA. Government of Western Australia. 2007.
- 19. SHPA Committee of Specialty Practice in Clinical Pharmacy. SHPA standards of practice for the provision of medication reconciliation. J Pharm Pract Res 2007;37:231-3.
- 20. Coombes ID, Pillans PI, Radford JM, Storie WJ. Quality of medication ordering at a large teaching hospital. Aust J Hosp Pharm 2001;31:102.
- 21. Dooley MJ, Allen KM, Doecke CJ, Galbraith KJ, Taylor GR, Bright J, et al. A prospective multi-centre study of pharmacist-initiated changes to drug therapy and patient management in acute care government funded hospitals. Br J Clin Pharmacol 2004;57(513-21).

- 22. Schnipper JL, Kirwin JL, Cotugno MC, Wahlstrom SA, Brown BA, Tarvin E, et al. Role of pharmacist counselling in preventing adverse drug events after hospitalisation. Arch Intern Med 2006;166:565-571.
- 23. Kaboli PJ, Hoth AB, McClimon BJ, Schnipper JL. Clinical pharmacists and inpatient medical care: a systematic review. Arch Intern Med 2006;166:955-964.
- 24. Al-Rashed SA, Wright DJ, Roebuck N, Chrystyn H. The value of inpatient pharmaceutical counselling to elderly patients prior to discharge. Br J Clin Pharmacol 2002;54:657-664.
- 25. Smith L, McGowan L, Moss-Barclay J, Knass D, H C. An investigation of hospital generated pharmaceutical care when patients are discharged from hospital. Br J Clin Pharmacol 1997;44:163-65.
- 26. NSW Health. Policy Directive Medication Handling in NSW Public Hospitals. 2007.
- 27. Roughead EE, Gilbert AL, Sansom LN, Primrose JG. Drug-related hospital admissions: a review of Australian studies published 1988-1996. MJA 1998;168:405-8.
- 28. Mant A. A quality use of medicines program for continuity of care in therapeutics from hospital to community. MJA 2002;177:32-4.
- 29. Wilson R, Runciman W, Gibberd R. The Quality in Australian Health Care Study. MJA 1995;163:458-71.
- 30. Sansom LN ed. Australian pharmaceutical formulary and handbook. 21st edn. Canberra. Pharmaceutical Society of Australia. 2009.
- 31. O'Leary KM, Allinson YM. Pharmaceutical Review: Resource implications for the pharmacy component in Australian public hospitals. J Pharm Pract Res 2006;36(4):291-6.
- 32. SHPA Committee of Specialty Practice in Emergency Medicine. SHPA standards of practice in emergency medicine pharmacy practice. J Pharm Pract Res 2006;36(2):139-42.

# Further Information

# Resources for health professionals

- > Australian Injectable Drugs Handbook (<u>www.shpa.org.au</u>)
- > Australian Medicines Handbook (<u>www.amh.net.au</u>)
- > Australian Pharmaceutical Formulary<sup>30</sup>
- > MIMS (<u>www.mimsonline.com.au</u>)
- > Nursing and Midwifery Board Standards for medicine management (www.nmbsa.sa.gov.au/stan\_nbsa.html)
- > PBS Online (<u>www.pbs.gov.au</u>)
- > Poisons Information Centre (13 11 26)
- > Royal Children's Hospital Pharmacopoeia (http://www.rch.org.au/pharmacy/dev/index.cfm?doc\_id=11341)
- > Standards of practice for pharmacists (www.shpa.org.au) and Pharmaceutical Society of Australia (www.psa.org.au)
- > Therapeutic Guidelines (<u>www.tg.com.au</u>)
- > SA Health Pharmaceutical Reforms (<u>www.safetyandquality.sa.gov.au/pharmreforms</u>)

# Resources for patients

- > Arthritis Australia (<u>www.arthritisaustralia.com.au</u>)
- > Diabetes Australia (<u>www.diabetesaustralia.com.au</u>)
- > National Asthma Council Australia (www.nationalasthma.org.au)
- > National Heart Foundation (<u>www.heartfoundation.com.au</u>)
- > National Prescribing Service consumer medicines information leaflets (<u>www.nps.org.au/site.php?page=2</u>)
- > National Prescribing Service (NPS) Medicines Line (1300 888 763) (www.nps.org.au)
- > National Stroke Foundation, Australia (<u>www.strokefoundation.com.au</u>)
- > Therapeutic Goods Administration for consumer medicines information and product information (www.ebs.tga.gov.au)

# Supporting/Related Policy

- > SA Health Directive Hospitals Participating in Pharmaceutical Reform
- > SA Health Directive System Wide Discharge

# Appendix 1 – APAC Milestones

months	Y/N
months	Y/N
months	Y/N
months	Y/N
ears	Y/N
ears	Y/N
nonths	Y/N
months	Y/N
months	Y/N
months	Y/N
ears	Y/N
months	Y/N
ears	Y/N
months	Y/N
ears	Y/N
n e n n n	nonths ars ars onths onths onths onoths onoths ononths onoths onoths onoths ononths ononths on

APAC Principle	APAC Milestone	Due Date*	Completed Y/N
Eight			
	Develop guidelines for review of medication management issues prior to discharge.	6 months	Y/N
	Implement strategies to review and dispense adequate quantities of medication prior to discharge.	12 months	Y/N
Nine			
	Develop guidelines for communicating changes in medication management with primary health care providers.	2 years	Y/N
	Liaise effectively with primary health care providers about continuity in medication management	3 years	Y/N
Ten			
	Develop a framework for evaluating continuity in medication management – consumer perspective.	6 months	Y/N
	Develop a framework for evaluating continuity in medication management – health care provider perspective.	6 months	Y/N
	Evaluate continuity in medication management.	12 months and then annually	Y/N

\* From the time the hospital commences PBS dispensing.

# Appendix 2 – Workforce

**Note:** To maintain a comprehensive patient-focused service which meets the aims of the APAC guiding principles, hospitals must staff their patient care areas with an appropriate number of full time pharmacists. These pharmacists are additional to those involved in the supply and distribution of medicines in the hospital, including the dispensing of PBS prescriptions.

The suggested bed:pharmacist ratios (table)<sup>15</sup> were first published in 1996, and reviewed in 2005, by the Society of Hospital Pharmacists of Australia. They were based on delivering a basic clinical pharmacy service in normal business hours<sup>31</sup>; that is, accurate medication history, assessment of current medication management and provision of medicines information to patients.

Clinical pharmacy practice has since evolved and with implementation of the APAC guiding principles, the ratios underestimate the requirements for a comprehensive clinical pharmacy service as documented in this handbook. The ratios are currently under review.

Category	Beds: pharmacist	Type of bed
1	90	<ul> <li>&gt; Hospice</li> <li>&gt; Long-term psychiatry</li> <li>&gt; Nursing home</li> </ul>
2	50	<ul> <li>&gt; Day surgery</li> <li>&gt; Obstetric</li> <li>&gt; Plastic surgery</li> <li>&gt; Rehabilitation</li> </ul>
3	40	<ul> <li>&gt; Surgical – including:</li> <li>- Cardiothoracic</li> <li>- Gastroenterology</li> <li>- Gynaecology</li> <li>- Neurosurgery</li> <li>- Orthopaedics</li> <li>- Vascular</li> </ul>
4	30	<ul> <li>Medical – including:</li> <li>Acute psychiatry</li> <li>Burns</li> <li>Cardiovascular</li> <li>Dermatology</li> <li>Endocrinology</li> <li>Gastroenterology</li> <li>Paediatric <sup>†</sup></li> <li>Infectious Disease</li> <li>Neurology</li> <li>Ophthalmology</li> <li>Palliative Care</li> <li>Respiratory</li> <li>Vascular</li> </ul>

Category	Beds: pharmacist	Type of bed
5	20	<ul> <li>&gt; Special units – including:</li> <li>– HIV</li> <li>– Neonatal</li> <li>– Nephrology</li> <li>– Oncology</li> </ul>
6	15	<ul> <li>Transplant</li> <li>Critical care units</li> </ul>

*t* For specialty – refer to type of bed, e.g. paediatric orthopaedics use orthopaedics

# Emergency Department<sup>32</sup>

Bed description	Ratio of beds/presentations per FTE pharmacist
Standard ED cubicles	60 presentations per day
Short stay unit	20 beds

# Appendix 3 – SA APAC Key Performance Indicators

The KPIs in this handbook are those initially established and are subject to ongoing review. The latest version of the SA APAC key performance indicators, including definitions and methodology, can be downloaded from: <a href="https://www.safetyandquality.sa.gov.au/pharmreforms">www.safetyandquality.sa.gov.au/pharmreforms</a>



# Template for Reporting SA APAC Key Performance Indicators

KPI Number	SA ΑΡΑC ΚΡΙ	Compliant Y/N – Result %
1.1	There is a policy, procedure or guideline to define the roles of management, doctors, pharmacists, nurses/midwives, other health care professionals and patients in all steps of the medication management cycle.	Y/N
2.1	There is a policy, procedure or guideline that outlines the responsibilities of health care professionals in all aspects of medication management, with delegation where appropriate.	Y/N
2.2	There is written information provided to patients and/or their carers outlining their responsibilities in medication management.	Y/N
3.1	There is a policy to include accountability for medication management in the job and person specifications of health care professionals.	Y/N
4.1	There is a policy, procedure or guideline for documenting the medication history, including use of a standard form (for example Medication History Form).	Y/N

KPI Number	SA APAC KPI	Compliant Y/N – Result %
4.2	Percentage of inpatients that has a complete and accurate list of their current medications (including over-the-counter and complementary medications) documented and verified within a day of admission.	%
4.3	Percentage of inpatients that has a correctly completed record of prior adverse drug reaction (ADR) and allergy documented within a day of admission.	%
5.1	There is a policy, procedure or guideline for conducting a medication review, by a pharmacist and/or medical staff.	Y/N
5.2	Percentage of patients reviewed by a pharmacist within a day of admission.	%
5.3	Percentage of admitted days that patients receive medication review by a pharmacist.	%
5.4*	Percentage of patients with an INR result >4.0 that have had their dosage adjusted or reviewed prior to the next warfarin dose.	%
5.5*	Percentage of patients with a toxic or sub-therapeutic aminoglycoside concentration that have had their dosage adjusted or reviewed prior to the next aminoglycoside dose.	%
6.1	There is a policy, procedure or guideline to address who creates the Medication Action Plan, who is authorised to modify the plan and at what stage the plan is formally reviewed.	Y/N
6.2	Percentage of patients prescribed salbutamol on discharge that are given a written action plan for acute exacerbations of respiratory disease, and a copy is communicated to the primary care clinician.	%
7.1	There is a policy and procedure for providing patients with written information for hospital-initiated medications that are to be continued post discharge.	Y/N
7.2	Percentage of hospital inpatients that received appropriate verbal counselling and/or written information about their medicines prior to discharge.	%
7.3	Percentage of patients commenced on warfarin during their admission that received counselling and written drug information prior to discharge.	%
8.1	There is a policy, procedure or guideline for reviewing medication management issues, including ongoing access to medication, prior to discharge.	Y/N
8.2	Percentage of discharge prescriptions reviewed and reconciled by a pharmacist prior to dispensing.	%
9.1	There is a policy, procedure or protocol supporting provision of a complete and accurate discharge summary to relevant health care professionals.	Y/N
9.2	Percentage of discharge summaries that document an accurate medication list and the reasons for all medication therapy changes from medications taken prior to admission.	%
10.1	Percentage of patients satisfied with the information they received about their medications while in hospital.	%

# Appendix 4 – Templates MedMAP – FMC, RGH, TQEH

Governm of South Au SA Heal	stralia th		of		MRN: Family Given r Addres Date of	names: s: birth:			Sex: 🗌 N	И 🗌 F
	_	VERSE DRUG REACTIONS	. ,	1)	Height: (Ai		t identific	ation label i	Weight: here and ov	verleaf)
					_	ion no. et no. <b>t Requi</b>		ts on Dis	charge:	
Sign	P	rintDate.			Dose	ette Box / of medic medicatio	Blister Pa ation cha	art:		
					Othe				_	
Reconciled X or √		/Frequency/Route of Administration ames to be written in full)	(including i	Co indication con	mments firmed wi		f relevant)	Chan		quired Rec n dlc o
				dication		ry	0.		Confirm	1
Genr	eral Practitioner:	Source		onfirmed by	Date	Own	Source Medicine		Confirmed	d by Da
Com	munity Pharmacist:					🗌 Patier	nt List			
🗌 Patie	nt / Carer:					Curre	nt Medic	al Notes		
	Care Home / othe						ous Medi	cal Notes		
<b>—</b>		e Prior to Admission			Renal I	unction			vallowing St	
		Home alone		Date				-	required Y	
		Home with partner		Cr				NGT Y/I		
Retir	omont unit	Other		CrCl						àΥ/Ν

Community Health	Care Team	MRN:	
General Practitioner:			
Phone: Fax	:	Given names:	
		Address:	
Community Pharmacy:		Date of birth:	Sex: 🗌 M 🗌 F
Phone: Fax	:	(Affix patient identification	on label here and overleaf)
	Patient Pre	esentation	
Presenting Complaint:			
Previous Medical History:			
	Medication Manage	ement Assessment	
Medication Usually Administered By:			
Dose Administration Container Used (s			
COMPLIANCE ASSESSMENT			
Adequate Inadequate	Comments		
PATIENT ASSESSMENT Has hearing issues	Can understand English	□ Yes □ No	
Has cognition issues	-		
	Medication Issues and	Relevant Monitoring	
Task	Completed for Discha	arge	Completed by Signature Date
	Completed for Discha	arge	
Med list provided to:			
Med list provided to:  Medication authority completed  Separation Summary reconciled	Patient/Carer     RDNS     OACIS	GP CP Metrohome Link Nursing	
Med list provided to:  Medication authority completed  Separation Summary reconciled  Education:	Patient/Carer     RDNS     OACIS	GP CP Metrohome Link Nursing	
Med list provided to:  Medication authority completed Separation Summary reconciled Education:	Patient/Carer     RDNS     OACIS	GP CP Metrohome Link Nursing	
Med list provided to:  Medication authority completed Separation Summary reconciled Education: Own meds returned Blister pack/Dosette provided	Patient/Carer RDNS OACIS	GP CP Metrohome Link Nursing	
Med list provided to:  Medication authority completed Separation Summary reconciled Education:	Patient/Carer RDNS OACIS OACIS On aid	GP CP Metrohome Link Nursing	
Med list provided to:  Medication authority completed Separation Summary reconciled Education: Own meds returned Blister pack/Dosette provided CP contacted to fill dosage administration	Patient/Carer RDNS OACIS	GP CP Metrohome Link Nursing	
Med list provided to: Medication authority completed Separation Summary reconciled Education:	Patient/Carer RDNS OACIS OACIS On aid	GP CP Metrohome Link Nursing	
Med list provided to:  Medication authority completed Separation Summary reconciled Education: Own meds returned Blister pack/Dosette provided CP contacted to fill dosage administratic Med chart faxed to Referral to Liaison Pharmacist HMR recommended	Patient/Carer     RDNS     OACIS	GP CP Metrohome Link Nursing	
Med list provided to: Medication authority completed Separation Summary reconciled Education: Own meds returned Blister pack/Dosette provided CP contacted to fill dosage administratio Med chart faxed to Referral to Liaison Pharmacist HMR recommended	Patient/Carer     RDNS     OACIS  on aid     ACH     HMR arranged	GP CP Metrohome Link Nursing CP CP CP CP	
Med list provided to: Medication authority completed Separation Summary reconciled Education: Own meds returned Blister pack/Dosette provided CP contacted to fill dosage administratio Med chart faxed to Referral to Liaison Pharmacist HMR recommended	Patient/Carer     RDNS     OACIS	GP CP Metrohome Link Nursing CP CP CP CP	
Med list provided to:  Medication authority completed Separation Summary reconciled Education: Own meds returned Blister pack/Dosette provided CP contacted to fill dosage administratio Med chart faxed to	Patient/Carer     RDNS     OACIS  on aid     ACH     HMR arranged	GP CP Metrohome Link Nursing CP CP CP CP	
Med list provided to:  Medication authority completed Separation Summary reconciled Education: Own meds returned Blister pack/Dosette provided CP contacted to fill dosage administratic Med chart faxed to Referral to Liaison Pharmacist HMR recommended	Patient/Carer     RDNS     OACIS  on aid     ACH     HMR arranged	GP CP Metrohome Link Nursing CP CP CP CP	
Med list provided to: Medication authority completed Separation Summary reconciled Curve and Set Seturned Blister pack/Dosette provided CP contacted to fill dosage administration Med chart faxed to Referral to Liaison Pharmacist HMR recommended Other	Patient/Carer  RDNS OACIS OACIS On aid ACH HMR arranged Medication Follow-up	GP CP     Metrohome Link     Nursing     CP servicing ACH	Signature Date
Med list provided to:  Medication authority completed Separation Summary reconciled Cation: Medication: Medication	Patient/Carer  RDNS OACIS OACIS On aid ACH HMR arranged Medication Follow-up	GP CP     Metrohome Link     Nursing     CP servicing ACH	Signature Date
Med list provided to:  Medication authority completed Separation Summary reconciled Cation: Medication: Medication	Patient/Carer  RDNS OACIS OACIS On aid ACH HMR arranged Medication Follow-up	GP CP Metrohome Link Nursing CP servicing ACH	Signature Date
Med list provided to:  Medication authority completed Separation Summary reconciled Cation: Medication: Medication	Patient/Carer  RDNS OACIS OACIS On aid ACH HMR arranged Medication Follow-up	GP CP Metrohome Link Nursing CP servicing ACH	Signature Date
Med list provided to:  Medication authority completed Separation Summary reconciled Cation: Medication: Medication	Patient/Carer  RDNS OACIS OACIS On aid ACH HMR arranged Medication Follow-up	GP CP Metrohome Link Nursing CP servicing ACH	Signature Date
Med list provided to:  Medication authority completed Separation Summary reconciled Cation: Medication: Medication	Patient/Carer  RDNS OACIS OACIS On aid ACH HMR arranged Medication Follow-up	GP CP Metrohome Link Nursing CP servicing ACH	Signature Date
Med list provided to:  Medication authority completed Separation Summary reconciled Cation: Medication: Medication	Patient/Carer  RDNS OACIS OACIS On aid ACH HMR arranged Medication Follow-up	GP CP Metrohome Link Nursing CP servicing ACH	Signature Date
Med list provided to:  Medication authority completed Separation Summary reconciled Cation: Medication: Medication	Patient/Carer  RDNS OACIS OACIS On aid ACH HMR arranged Medication Follow-up	GP CP Metrohome Link Nursing CP servicing ACH	Signature Date

# Patient Medication History Form - RAH

	PATIENT M	EDICATION	HISTORY	ſ	
Government	Completed by:			Title:	
of South Australia Central Northern Adelaide Health Service	Signature:		Pager:	Date:	Time:
neutri service					
Source of history:	Patient consent obtair	ned to contact prima	ry care providers	5	
Patient		·····	,		
Carer: (specify)					
General Practitioner: (spe	cify)				
Community pharmacy: (sp	pecify)				
Residential care facility: (s	pecify)				
Other hospital: (specify)					
Patient's list: (specify) Patient's medications					
Patient Assessment:					
Can read / comprehend labels	Yes No				
Can understand English	Yes No				
s the patient compliant with his	s / her medication?	Yes	No		
Medication Management:					
Patient's medications managed					
Patient	Family / carer	Community Nu	urse	Residential C	are Facility
Adjustion Administration Aid					
Medication Administration Aid:	Medication box (e.g.	Dosett.)	Blister nack	(e.g. Webster)	
	Prepared by:	L		(e.g. websier)	
	1 iopaioù by:			·	
Community Pharmacy:					

# Medications taken prior to admission

Generic name (Trade name)		Dose	Route	Frequency	Indication (from patient)	Duration of therapy	PON
	Tick if Slow Release						
	Tick if Slow Release						
	Tick if Slow Release						
	Tick if Slow Release			.0			
	Tick if Slow Release			ST			
	Tick if Slow Release						
	Tick if Slow Release						
	Tick if Slow Release	2					
	Tick if Slow Rel⊭ase						
101	Tick if Slow Release						
4	Tick if Slow Release						
	Tick if Slow Release						
	Tick if Slow Release						
	Tick if Slow Release						
	Tick if Slow Release						

ent's own medications are suitable for use as an inpatient

ALLERGI	ES & ADVER				UR Num	ber:	AFF	IX
Drug (or other)		Reaction / Ty			Surname	:	PATIE	ENT
Drug (or other)		neaction / Ty	pe / Date		Given Na	ame:	LAB	EL
					DOB:		Sex:	
					Weight:			
					Height: _		_ kg	
					Creat:	micromol		
					CrCL:	mL/min		
_								
Recomme	ndations	/ Consid	leration	s:				
Social drugs:								
Alcohol						day / week. La		
Alcohol Cigarettes				usual amour	nt	day / week. La	st used	
Alcohol Cigarettes Recreational	/ illicit drugs			usual amour usual amour	nt	day / week. La day / week. La	ast used	
Alcohol Cigarettes	/ illicit drugs			usual amour usual amour usual amour	nt nt nt	day / week. La day / week. La day / week. La	ast used ast used ast used	
Alcohol Cigarettes Recreational	/ illicit drugs			usual amour usual amour usual amour	nt	day / week. La day / week. La	ast used ast used ast used	
Alcohol Cigarettes Recreational (specify)	/ illicit drugs			usual amour usual amour usual amour usual amour	nt nt nt nt	day / week. La day / week. La day / week. La day / week. La	ast used ast used ast used ast used	
Alcohol Cigarettes Recreational (specify)	/ illicit drugs			usual amour usual amour usual amour usual amour	ntntntntntntntntntntntnplete for CT	day / week. La day / week. La day / week. La day / week. La day / week. La SU Pre-operativ	ast used ast used ast used ast used re Assessmen	
Alcohol Cigarettes Recreational (specify) Checklist: Warfarin	/ illicit drugs	Last taken		usual amour usual amour usual amour usual amour Cor Sto	ntntntntntntnntnntnplete for CT	day / week. La day / week. La day / week. La day / week. La SU Pre-operative r and admit for	ast used ast used ast used ast used re Assessmer V heparin inf	
Alcohol Cigarettes Recreational (specify) Checklist: Warfarin Aspirin		Last taken		usual amour usual amour usual amour usual amour Cor Sto Cor	ntntntntntntntnplete for CT p 5 days prionttinue / stop	day / week. La day / week. La day / week. La day / week. La SU Pre-operativ r and admit for days	ast used ast used ast used re Assessmen V heparin inf prior	
Alcohol Cigarettes Recreational (specify) Checklist: Warfarin Aspirin Clopidogrel /	ticlopidine	Last taken Last taken		usual amour usual amour usual amour usual amour Sto Cor Cor	ntntntntntnntnplete for CT p 5 days priontinue / stopntinue / stopntinue / stop	day / week. La day / week. La day / week. La day / week. La SU Pre-operativ r and admit for days days	ast used ast used ast used re Assessmen V heparin inf prior prior	
Alcohol Cigarettes Recreational (specify) Checklist: Warfarin Aspirin Clopidogrel / Dipyridamole	ticlopidine	Last taken Last taken Last taken		usual amour usual amour usual amour usual amour Sto Cor Cor Cor	ntntntntntntntntntnp 5 days priontinue / stop_ntinue / stop_ntinue / stop_ntinue / stop_	day / week. La day / week. La day / week. La day / week. La day / week. La SU Pre-operativ r and admit for days days days	ast used ast used ast used re Assessmen V heparin inf prior prior prior	
Alcohol Cigarettes Recreational (specify) Checklist: Warfarin Aspirin Clopidogrel / Dipyridamole	ticlopidine + aspirin	Last taken Last taken Last taken Last taken		usual amour usual amour usual amour usual amour Cor Sto Cor Cor Cor	ntntntntntntntntntntntntntntntntntntstop_ntinue / stop_ntinue / stop_ntinue / stop_ntinue / stop_ntinue / stop_	day / week. La day / week. La day / week. La day / week. La support SU Pre-operative r and admit for days days days days	ast used ast used ast used re Assessmen V heparin inf prior prior prior prior prior	
Alcohol Cigarettes Recreational (specify) Checklist: Warfarin Aspirin Clopidogrel / Dipyridamole	ticlopidine + aspirin	Last taken Last taken Last taken		usual amour usual amour usual amour usual amour Cor Sto Cor Cor Cor	ntntntntntntntntntnp 5 days priontinue / stop_ntinue / stop_ntinue / stop_ntinue / stop_	day / week. La day / week. La day / week. La day / week. La day / week. La SU Pre-operativ r and admit for days days days	ast used ast used ast used re Assessmen V heparin inf prior prior prior prior prior	
Alcohol Cigarettes Recreational (specify) Checklist: Warfarin Aspirin Clopidogrel / Dipyridamole	ticlopidine + aspirin X2	Last taken Last taken Last taken Last taken Last taken	ping tablets	usual amour usual amour usual amour usual amour Cor Sto Cor Cor Cor	ntntntntntntntntntntntntntntntntntntstop_ntinue / stop_ntinue / stop_ntinue / stop_ntinue / stop_ntinue / stop_	day / week. La day / week. La day / week. La day / week. La support SU Pre-operative r and admit for days days days days	ast used ast used ast used re Assessmer V heparin inf prior prior prior prior prior prior	
Alcohol Cigarettes Recreational (specify) Checklist: Warfarin Aspirin Clopidogrel / Dipyridamole Dipyridamole NSAIDs / CC	ticlopidine + aspirin X2 sics	Last taken Last taken Last taken Last taken Last taken	pping tablets	usual amour usual amour usual amour Cor Sto Cor Cor Cor Cor	ntntntntntntntntntntntntntntntntntntstop_ntinue / stop_ntinue / stop_ntinue / stop_ntinue / stop_ntinue / stop_	day / week. La day / week. La day / week. La day / week. La SU Pre-operative r and admit for days days days days days	ast used ast used ast used re Assessmer V heparin inf prior prior prior prior prior prior	
Alcohol Cigarettes Recreational (specify) Checklist: Warfarin Aspirin Clopidogrel / Dipyridamole Dipyridamole NSAIDs / CC	ticlopidine + aspirin X2 sics fers / sprays	Last taken Last taken Last taken Last taken Last taken	lingual tablets	usual amour usual amour usual amour Cor Sto Cor Cor Cor Cor	ntntntntntntntntntntntntntntntntntntstop_ntinue / stop_ntinue / stop_ntinue / stop_ntinue / stop_ntinue / stop_	day / week. La day / week. La day / week. La day / week. La SU Pre-operative r and admit for I days days days days Eye / ear / nos	ast used ast used ast used re Assessmen V heparin inf prior prior prior prior prior prior prior ase drops	

omplete fo	r CTSU Pre-operative Ass	essment Clinic only			
asting li	pids:				
ate	Triglycerides	Total cholesterol (TC)	HDL	LDL	TC: HDL ratio
		ain with the current of			

# Separation Summary

SA Health	South Australia	Name: PATIENT, MARY	: Female e: 77 y
SEPARATION SUMN	IARY	Admission Date: Separation Date: Dest. on Separation: Date Time Sent: Attending Doctor/Consultant	03/08/2009 04/08/2009 Home 05/08/2009 08:45 Peter Doctor
Problem List			
Principal Diagnosis: Complications: Secondary Diagnosis:	Nil • Diabetes mell	itis d tumour y	
Procedures			
been recorded. For other info Clinical Synopsis 77 yo lady presented w Pain felt like indiges She is not on regular	with central chest provide the source of the second state of the second state of the second state of the second se	pain which gradually resolved with similar to the sensation prior to took her pulse and said it felt ir e regular. Other examinations norm	in one hour. her 2004 CABG. regular.
MBA20 NAD	ins <0.02, CK not r		
She was started on reg Serial ECGs show no fu regular PPIs.		and is now pain free. she was discharged with advice to	continue with
Selected Investigations Laboratory:			
Date 03/08/2009 15:30	COMPLETE BLC	Test Name	
03/08/2009 15:30	COMPLETE BLC CARDIAC TROP BIOCHEMICAL A	PONIN	



Government of South Australia SA Health

	PATIENT IDENT	IFICATION
MRN:	000000-HOSP	Sex: Female
Name:	PATIENT, MARY	
DOB:	10/11/1931	<b>Age:</b> 77 y
Address:	1 ANY DR NORTH	ADELAIDE SA 5006

Status	Name	Details	Duration	Reason for Change
New	Pantoprazole	40mg, oral, daily	Long Term	Ť
Active	Aspirin	100mg, oral, daily	Long Term	
Active	Metformin	1000mg, oral, bd	Long Term	
Active	Amitriptyline	20mg, oral, nocte	Long Term	
Active	Frusemide	60mg, oral, mane	Long Term	
Active	Metoprolol	50mg, oral, bd	Long Term	
Active	Simvastatin	40mg, oral, daily	Long Term	
Active	Betamethasone	Affected areas,	Long Term	
	valerate cream 0.02%	topical, PRN		
Active	Clotrimazole cream	Affected areas,	Long Term	
		topical, PRN		
Active	Paracetamol	665mg, oral PRN	Long Term	
Active	Prochlorperazine	5mg, oral, PRN	Long Term	
Active	Lomotil	2.5mg/25 microg,	Long Term	
Active				
	ent Plan:	oral, PRN Regular PPI use GP follow up as Thankyou for her		
Follow Up Manageme		Regular PPI use GP follow up as		
Follow Up Manageme Services on discharge	e:	Regular PPI use GP follow up as Thankyou for her		
Follow Up Manageme Services on discharge	e:	Regular PPI use GP follow up as Thankyou for her		Clinician
Follow Up Manageme Services on discharge Future Hospital Appo Date/Time	e: intments:	Regular PPI use GP follow up as Thankyou for her None	c ongoing care.	<i>Clinician</i> George Doctor
Follow Up Manageme Services on discharge Future Hospital Appon Date/Time 20/10/2009 08:45	e: intments: IP/OPD	Regular PPI use GP follow up as Thankyou for her <b>None</b> <i>Hospital</i>	c ongoing care.	
Follow Up Manageme Services on discharge Future Hospital Appon Date/Time 20/10/2009 08:45	e: intments: IP/OPD Outpatient Enc	Regular PPI use GP follow up as Thankyou for her <b>None</b> <i>Hospital</i> Hospital	ongoing care.	George Doctor
Follow Up Manageme Services on discharge Future Hospital Appoi Date/Time 20/10/2009 08:45 13/05/2010 Other Appointments	e: intments: IP/OPD Outpatient Enc	Regular PPI use GP follow up as Thankyou for her <b>None</b> Hospital Hospital	ongoing care.	George Doctor
Follow Up Manageme Services on discharge Future Hospital Appoi Date/Time 20/10/2009 08:45 13/05/2010 Other Appointments	e: intments: IP/OPD Outpatient Enc	Regular PPI use GP follow up as Thankyou for her <b>None</b> Hospital Hospital	ongoing care.	George Doctor
Follow Up Manageme Services on discharge Future Hospital Appon Date/Time 20/10/2009 08:45 13/05/2010 Other Appointments Hospital Details	e: intments: IP/OPD Outpatient Enc	Regular PPI use GP follow up as Thankyou for her <b>None</b> Hospital Hospital	ongoing care.	George Doctor Harry Doctor
Follow Up Manageme Services on discharge Future Hospital Appor Date/Time 20/10/2009 08:45 13/05/2010	e: intments: IP/OPD Outpatient Enc Outpatient Enc	Regular PPI use GP follow up as Thankyou for her <b>None</b> Hospital Hospital	r ongoing care.	George Doctor Harry Doctor

#### Distribution History: Date Status Sender Recipient Location Method 05/08/2009 08:45 FINAL Dr Intern Dr G Practitioner Town Medical Services – TOWN Ph: 08 1111 1111 Fax 05/08/2009 08:45 FINAL Dr Intern Medical Records Unit Print

Separation Summary

		Name: PATIENT, MARY	: Female : 77 y
Laboratory Details Re	eport		
Procedure: Collection date: Request Date: Department:	COMPLETE BLOOD EXAM 03/08/2009 15:30 03/08/2009 16:13 Haematology	Status: Received Date: Request By: Spec. Site:	FINAL 03/08/2009 16:1 XXXXXX
Test	Result	Normal Range	Abnormal Cod
Haemoglobin	101 g/L	115 - 155	L
Red Blood Cells Packed Cell Volume	3.51 x 10 <sup>12</sup> /L 0.32 L/L	3.80 - 5.20 0.35 - 0.45	L
Mean Cell Volume	91.2 fl	80.0 - 98.0	-
M.C.H.	28.8 pg	27.0 - 33.0	
Mean Cell HB Conc.	316 g/L	315 - 355	
Red Cell Distribution Widt Platelet Count	th 15.5% 300 x 10 <sup>9</sup> /L	11.5 - 15.5 150 - 400	
White Cell Count	7.69 x 10 <sup>9</sup> /L	4.00 - 11.0	
Neutrophils %	51.2%		
Absolute Neutrophil Coun		1.80 - 7.50	
Lymphocytes % Absolute Lymphocyte Cou	34.5% unt 2.65 x 10 <sup>9</sup> /L	1.00 - 3.50	
Monocytes %	11.8%	1.00 - 3.50	
Monocytes	0.91 x 10 <sup>9</sup> /L	0.20 - 0.80	Н
Eosinophils %	2.0%		
Eosinophils	0.15 x 10 <sup>9</sup> /L 0.5%	0.02 - 0.50	
Basophils % Basophils	0.5% 0.04 x 10 <sup>9</sup> /L	0.00 - 0.10	
Procedure: Collection date: Request Date: Department:	CARDIAC TROPONIN T 03/08/2009 22.:30 03/08/2009 22:44 DI	Status: Received Date: Request By: Spec. Site:	Final 03/08/2009 22:4 YYYYYY
Test	Result	Normal Range	Abnormal Cod
TROPONIN T	<0.02		
Tropon	nin T less than 0.02 microg/L	METHOD: ROCHE Elecsys	
	pg/L in the clinical situation of possible s to exclude the possibility of an acut	e myocardial ischaemia should be followe e coronary syndrome.	ed by a second
Procedure:	BIOCHEMICAL ANALYSIS	Status:	Final
Collection date:	03/08/2009 22:30	Received Date:	03/08/2009 22:4
Request Date:	03/08/2009 22:44	Request By:	YYYYYY
Department:	Biochemistry	Spec. Site:	
Test	Result	Normal Range	Abnormal Cod
Creatine Kinase	93 U/L	0 - 180	

# Appendix 5 – Patient Information Examples

# Asthma Action Plan

#### Asthma Action Plan for Children and Young People Date: 26 May, 2010 **PATIENT LABEL** Prepared by: Medical Officer UR: 12345 Surname: Citizen Contact: 1111 Notes: Given Names: John Birth Date:10 Sep 2000 When Well When Not Well Reliever Reliever Take only when necessary for relief of wheeze or cough. Salbutamol (Ventolin, Asmol, Airomir or Epaq) (blue/grey) Use up to 12 puffs every 3-6 hours as required 2 puffs Salbutamol (Ventolin, Asmol, Airomir or Epaq) (blue/grey) First preventer Continue normal treatment. Flixotide 50mcg puffer (orange) Use 2 puffs 2 times per day Second preventer SINGULAIR Singulair 5mg tablet (black text) 1 tablet once per day 5 mg MSD Before exercise Take Salbutamol (Ventolin, Asmol, Airomir or Epaq) (blue/grey) - 2 puffs 10-15 minutes before exercise. If Symptoms Get Worse - THIS IS AN ACUTE ATTACK Continue any preventer medications you usually take. Reliever Prednisolone Take 12 puffs of Salbutamol (Ventolin, Asmol, Airomir or If this is a more severe attack, or the symptoms are not getting better after about 6 hours with regular use of your Epaq) (blue/grey) every 2-4 hours as needed. reliever, take Prednisolone 30mg (6ml) (brown bottle with red logo) immediately then once each morning for 3-5 days. If you need your reliever more than every 3 hours seek medical attention. **EMERGENCY CARE** If you/your child's symptoms are getting worse despite regular reliever medication: **CALL AN AMBULANCE - DIAL 000** Give Salbutamol (Ventolin/Asmol/Airomir/Epag) continuously while waiting for ambulance. **Government of South Australia** This Asthma Action Plan is provided as a service to assist medical practitioners and families. However use of this Action Plan is at your sole risk. Children, Youth and Women's Health Service does not guarantee that the SA Health information is correct. You must discuss your/your child's medical treatment and the information on this form with the doctor who completed it and any other relevant medical practitioners involved in care. No liability is accepted.

# Consumer medicines information – Clopidogrel – MIMS

#### **Iscover ® Tablets**

Clopidogrel (clo-pid-o-grill)

#### **Consumer Medicine Information**

#### Please read this leaflet carefully before you start to take Iscover.

#### What is in this leaflet

This leaflet answers some common questions about Iscover tablets. It does not contain all the available information. Some of the information it contains may not apply to you. It does not take the place of talking to your doctor or pharmacist.

All medicines have benefits and risks. In deciding to give you Iscover, your doctor has weighed the risks of you taking Iscover against the benefits it will have for you.

Always follow the instructions that your doctor and pharmacist give you about Iscover.

#### If you have any concerns about taking this medicine, ask your doctor or pharmacist.

Please read this leaflet carefully and keep it in a safe place so you may refer to it later.

#### What ISCOVER is used for

Iscover contains the medicine clopidogrel. Clopidogrel belongs to a group of medicines known as antiplatelet medicines.

Platelets are very small blood cells which clump together during blood clotting. By preventing this clumping, antiplatelet medicines reduce the chances of blood clots forming (a process called thrombosis).

Iscover is used to prevent blood clots forming in hardened blood vessels as they can lead to events such as stroke, heart attack or death.

You have been prescribed Iscover to help prevent blood clots forming and to reduce the risk of stroke, heart attack and death because

- You have previously suffered a heart attack, stroke or have a condition known as peripheral arterial disease (leg pain on walking or at rest).
- You have suffered acute coronary syndrome (either a severe type of chest pain called unstable angina, or a heart attack). In this case you may also be prescribed aspirin.

Your doctor may have prescribed this medicine for another use. If you want more information, ask your doctor.

Iscover is only available on a doctor's prescription.

#### Before you take ISCOVER

#### When you must not take it:

#### You should not take Iscover if:

- you are allergic to clopidogrel, or to any of the ingredients listed under 'Product Description' at the end of this leaflet
- you have a medical condition that is causing bleeding such as a stomach ulcer
- you have any bleeding within your head
- you suffer from severe liver disease
- you are breast feeding or intend to breast

#### feed Iscover passes into breast milk and, therefore, there is the possibility that the breast fed baby may be affected.

- the packaging shows signs of tampering
- the expiry date on the pack has passed.

Iscover is not recommended for children because the safety and effectiveness of Iscover in children have not been established.

#### Before you start to take ISCOVER You must tell your doctor if:

- you are pregnant or intend to become pregnant
- Your doctor will discuss the possible risks and benefits of taking Iscover during pregnancy.
- you are planning to have an operation (including dental surgery) in the next two weeks
- Your doctor will decide whether or not you need to stop Iscover prior to surgery
- if you have or have had any medical conditions, especially the following:
- bleeding disorders or blood clotting problems
- any illness or disability that was caused by bleeding for example impaired sight or vision because of bleeding within the eye.
- recent serious injury.
- - recent surgery (including dental surgery).
- any form of liver disease.

If you have not told your doctor about any of the above, tell him/her before you start taking Iscover.

#### Taking other medicines

Tell your doctor if you are taking any other medicines, including any that you buy without a prescription from your pharmacy, supermarket or health food store

Some medicines and Iscover may interfere with each other. These include:

- medicines that "thin the blood". The most • common examples of these include aspirin, heparins and warfarin. There are other medicines used to 'thin the blood'.
- Check with your doctor or pharmacist to see if any medicine you take may have this effect.
- non-steroidal anti-inflammatory drugs (NSAIDS) - medicines used to treat arthritis, period pain, aches and pains,
- phenytoin a medicine used to treat epilepsy, tolbutamide - a medicine used to treat
- diabetes.
- fluvastatin a medicine used to lower cholesterol,
- tamoxifen a medicine used to treat breast cancer
- omeprazole a medicine used to treat excess acid in the stomach
- These medicines may be affected by Iscover or affect how well Iscover works.

Your doctor may need to change the amount of your medicines, or you may need to take different medicines.

If you are unsure about any medicine you are taking you should check with your doctor or pharmacist. They will have more information on medicines to be careful with or avoid while taking Iscover.

They may differ from the information contained in this leaflet

#### How much to take

The usual dose of Iscover is one 75 mg tablet daily.

If you are prescribed Iscover for the treatment of acute coronary syndrome, you will receive a starting dose of 300 mg (either one 300 mg tablet or four 75mg tablets), then one 75mg tablet daily.

#### If you do not understand the instructions on the box ask your doctor or pharmacist for help.

#### How to take it.

Swallow the Iscover tablet with a glass of water. When to take it.

You can take Iscover before or after meals. Take Iscover at about the same time each day. Taking your tablet at the same time each day will have the best effect. It will also help you to remember when to take it.

#### If you forget to take ISCOVER

If you miss a dose, take it as soon as you remember. If it is almost time for your next dose, skip the dose you missed, and take your next dose when you are meant to.

If you have trouble remembering when to take your medicine, ask your pharmacist for some hints.

#### If you take too much (overdose).

Take Iscover exactly as your doctor has prescribed, and have any blood tests promptly when your doctor recommends that tests be done. Tell your doctor

- if you become pregnant while taking Iscover.
- if you decide to breast feed your baby.
- Your doctor may want to discuss your
- decision and change your medicine.
- that you are taking Iscover if you are about to start on any new medicine.
- and dentists, nurses or pharmacists that . you are taking Iscover.
- Iscover may increase the risk of bleeding • during an operation or some dental work
- Therefore, treatment may need to be stopped before surgery. Your doctor will decide whether to stop Iscover and if so, how long before surgery
- immediately if you are injured while taking Iscover.
- It may take longer than usual to stop bleeding while you are taking Iscover

#### immediately if you notice any of the following:

abnormal bruising or bleeding; abnormal nose bleeds; red or purple blotches on your skin: bloody or black bowel motions: swelling of the face, lips, mouth, tongue or throat which may cause difficulty swallowing or breathing. (see also Side Effects section).

#### Things you must not do:

There are activities you should avoid while taking Iscover, for example certain sports. Sometimes after an injury bleeding may occur inside your body without you knowing about it. Ask your doctor for advice.

Do not take Iscover to treat any other complaint unless your doctor says it is safe. Do not give this medicine to anyone else.

#### Do not suddenly stop taking Iscover without telling your doctor.

Be careful driving or operating machinery until you know how Iscover affects you. As with other medicines Iscover may cause faintness or dizziness in some people. Make sure you know how you react to Iscover before you drive a car operate machinery, or do anything else that could be dangerous if you are faint or dizzy. If this occurs do not drive. If you drink alcohol faintness or dizziness may be worse.

#### Side Effects

#### Tell your doctor or pharmacist as soon as possible if you do not feel well while taking Iscover

Like other medicines Iscover can cause some side effects. Most are likely to be minor and temporary. However, some may be serious and need medical attention.

Ask your doctor or pharmacist to answer any questions you may have.

- diarrhoea
- ٠ itching
- pain or stiffness in the joints
- things taste different
- Tell your doctor immediately if you notice any

#### of the following: (NOTE: If you take both Iscover and aspirin the

risk of side effects related to bleeding may be increased)

- bloody or black bowel motions
- diarrhoea with blood and mucus, stomach • pain and fever
- abdominal or stomach pain
- nausea, vomiting, weight loss
- vomiting of blood or vomit that looks like coffee grounds
- coughing of blood
- blood in the urine
- bleeding in eyes
- unusually heavy bleeding or oozing from cuts or wounds
- unusually heavy or unexpected menstrual bleeding
- bleeding (including nose bleeds) or bruising more easily than normal
- rash
- hives .
- itching, inflamed, cracking or red skin
- red or purple spots visible through your skin
- anaemia (being tired and looking pale) •
- numbness (paralysis) or problems with coordination
- fever, muscle weakness, loss of appetite and fatigue
- muscle pain
- faintness, dizziness, lightheadedness or
- blurred vision
- confusion or hallucinations
- slurred speech or other difficulty in speaking
- tightness of the chest, wheezing, coughing or
- difficulty breathing headache (severe and continuing)
- fever or other signs of infection, such as a sore throat

- swelling of the face, lips, mouth, tongue or throat which may cause difficulty in swallowing or breathing
- chills, sweating or clammy skin
- yellowing of the skin or whites of the eyes, • vomiting, pale stools, dark urine and stomach pain with swelling
- These could be more serious side effects you may need urgent medical attention

Other side effects not listed above may also occur in some patients. Tell your doctor if you notice any other effects.

After using ISCOVER

#### Storage

Keep your tablets in the blister pack until it is time to take them.

If you take your tablets out of the box or blister pack they will not keep well.

#### Keep Iscover in a cool, dry place where the

temperature stays below 25°C. Heat and dampness can destroy some medicines. Do not leave Iscover in the car on hot days.

Do not store Iscover or any other medication in

the bathroom or near a sink

#### Keep Iscover where young children cannot reach it.

A locked cupboard at least one and a half metres above the ground is a good place to store medicines

#### Disposal

If your doctor tells you to stop taking Iscover, ask your pharmacist what to do with any medicine that is left over.

#### Product Description:

#### What it looks like

Iscover 75 mg tablets are pink, round tablets with 75 engraved on one side and 1171 on the other side

A box may contain 4 tablets (sample pack), or 28 tablets (trade pack).

Each 75 mg Iscover tablet contains

Active Ingredient: clopidogrel 75 mg

Other Ingredients: mannitol, macrogol 6000,

microcrystalline cellulose, hydrogenated castor oil, hydroxypropylcellulose, hypromellose, lactose, titanium dioxide, glycerol triacetate, red

iron oxide and carnauba wax.

In the hospital, patients may receive a single-dose of Iscover as a 300 mg pink, oblong tablet -engraved with "300" on one side and "1332" on the reverse.

(Note: Iscover does not contain any salicylates) Manufacturer

Iscover is supplied in Australia by: Bristol-Myers Squibb Australia Pty Ltd

556 Princes Highway Noble Park, Victoria 3174

Registration Number

#### AUST R 79021.

Date of preparation: 1 July 2009.

- Iscover is a registered trademark of sanofi-
- Iscover (cmi)19.doc
- aventis. Code: bqciscov10709

# Hospital generated patient information – Alendronate – RAH



**Government of South Australia** SA Health

## PHARMACY DEPARTMENT 8222 5549

#### INFORMATION ON ALENDRONATE ONCE WEEKLY TABLETS

Please refer any questions about this information to the Pharmacy staff.

**Other Names:** Fosamax<sup>®</sup> Once Weekly, Fosamax Plus<sup>®</sup> Once Weekly Alendro<sup>®</sup> Once Weekly, Alendrobell<sup>®</sup>

#### **Purpose**

Alendronate is used to treat osteoporosis; a condition of brittle or weak bones that are more likely to break. Alendronate works by slowing down the natural process of breaking down old bone and helps to rebuild more new bone. This helps to create stronger bones which are less likely to break.

#### How and when to take

Alendronate 70 mg tablets are taken once a week. You should pick a day of the week that best fits your schedule. Every week, take one alendronate tablet on your chosen day (mark it on your calendar).

- Take it first thing in the morning at least 30 minutes before you have any food, drink or medication.
- Swallow the tablet whole with a full glass (200 mL) of plain water (not mineral water, fruit juice, milk, coffee *etc.*). Do not crush, suck or chew the tablet.
- Stay upright (standing, sitting, walking) for at least 30 minutes after taking the alendronate tablet.
- Wait at least 30 minutes before taking any food, drinks or medicines.

#### You must have a dental assessment before starting this medication

#### You must tell your doctor, nurse or pharmacist if you

- Have an allergy to any medicine or substance
- Have kidney problems
- Have swallowing or digestive problems
- Have a bone or calcium disorder (*e.g.* vitamin D deficiency) which may cause low calcium levels
- Are unable to stand or sit upright for at least 30 minutes
- Are pregnant or breastfeeding, or plan to become pregnant
- Are about to start any new medicines, including non-prescription medicines

#### You must tell your dentist you are taking alendronate

Alendronate has caused permanent damage to the jaw bone in some patients making it very important to tell your dentist if you are taking alendronate as this may affect the dental procedure.

#### Possible side effects

- Stomach pain or discomfort
- Heartburn
- Diarrhoea
- Aching muscles, joints or bones
- Headache
- Nausea or vomiting
- Jaw bone damage (necrosis) rare

#### If you notice any of the following tell your doctor or nurse straight away

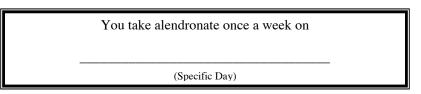
- Skin rash or redness of the skin
- Blurred vision, pain or redness in the eye
- Mouth ulcers
- Cramps or spasms
- Tingling sensation in the fingers or around the mouth
- Pain or injury to your mouth, teeth or jaw bone (*e.g.* toothache or jaw pain, delayed healing or infection especially after a tooth extraction)

# If <u>any</u> of the following happen, <u>stop taking alendronate</u> and tell your doctor <u>straight away or go to Accident and Emergency at your nearest hospital</u>

- Swelling of the face, lips, mouth, throat or tongue which may cause difficulty breathing or swallowing
- <u>Severe skin reactions, including hives</u>
- Pain or difficulty swallowing
- Chest pain
- New or worsening heartburn
- Black tar-like and/or bloody stools

#### **Additional Information**

Many people taking alendronate also take calcium and vitamin D tablets to further strengthen their bones. Your doctor may have also prescribed these for you. It is important that you take your calcium/vitamin D tablet **at least 2 hours after** your alendronate.



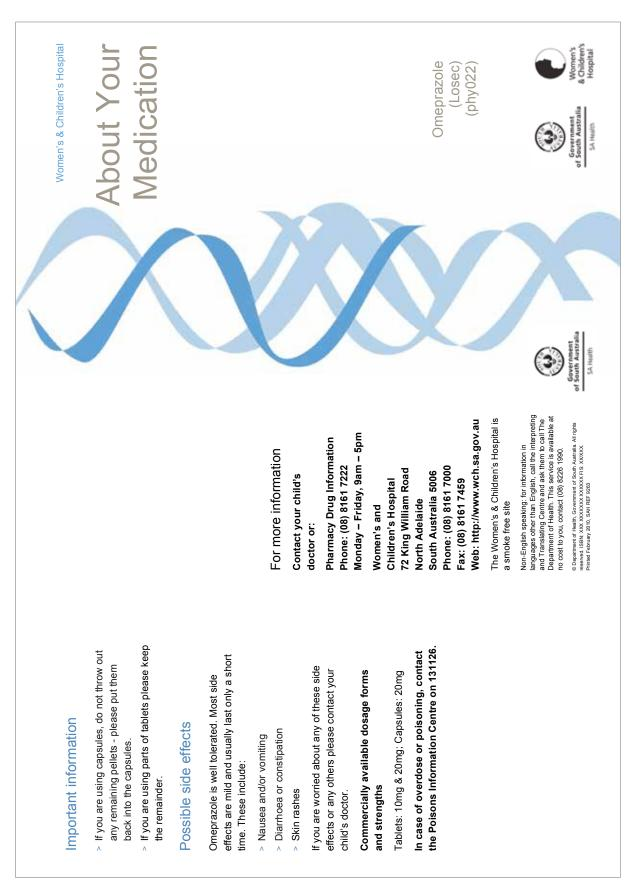
Detailed information on alendronate is available in the full Consumer Medicine Information (CMI) for alendronate. Please ask the Pharmacist for a copy of the CMI if you would like this additional information.

Please refer any questions about this information to your doctor, pharmacist or nurse.

The information contained within this publication is for general information only. Readers should always seek independent, professional advice where appropriate. Royal Adelaide Hospital will not accept any liability for any loss or damage arising from reliance upon any information in this publication.

Approved by RAH Drug Committee on May 2008		
Author : Pharmacy Department		Date of Development : 06/12/2004
Document Location : PHARMACYPIGAlendronateC	NJ&Bisphophonate2	Date of Last Review : 23/02/2009
Version : 2	Reviewed & Endorsed by	y RAH Consumer Advisory Council

Page 2 of 2



# Hospital generated patient information – Omeprazole – WCH

What is omeprazole and what is it for? Omeprazole is a medication called a proton pump inhibitor. It is used to reduce the amount of acid made by the stomach. In reflux, the contents of the stomach flow backwards up into the oesophagus (food pipe). Acid in the stomach contents can irritate the oesophagus. Taking omeprazole can be an important part of the treatment of reflux by helping to reduce irritation. It is also used for the treatment of stomach ulcers.

# How to take this medication

It is important that this medication is taken only as directed and is not given to other people.

The dose varies for each patient.

Omeprazole is taken one or two times a day. It does not matter whether omeprazole is given with food or on an empty stomach.

Omeprazole is available in 10mg and 20mg tablets and 20mg capsules.

Giving omeprazole to small children or babies

At the WCH, Omeprazole mixture is available only to children with small naso-gastric feeding tubes in place. If you are using the tablets (which contain pellets in a tablet base) you may need to break it in half. If you are using the capsules you may need to count or measure a number of pellets to get the right dose.

The pellets contain the medication. It is important that they are not crushed or dissolved before taking. This may stop the medication working properly.

# To give a dose:

# Tablets

- Put the tablets in non-fizzy water or acidic fruit juice.
- Stir until the tablet falls apart (note that it is not a clear solution).
- Drink immediately or within 30 minutes. Make sure you stir the suspension again just before drinking.
- To ensure that all the medication has been taken, rinse the glass with some more fluid and drink.

If you wish to give the omeprazole using a syringe you can:

- Remove the plunger from the syringe
- > Put the tablet (or part of the tablet)
- in the syringe.
- Replace the plunger.
- > Draw up a small amount of water (1½ to 2mL) and allow the tablet to fall apart.

Then give immediately.

# Capsules

- > Open the capsule
- Count the number of pellets you need for the right dose.
- Put the left-over pellets back into the capsule

- Mix the pellets with a small amount of soft food. This can be fruit pulp or gel or other pureed food.
- The uncrushed pellets can then be given in this food.

Your doctor or pharmacist will tell you if your dose needs to be given in another way.

# What to do if a dose is missed

If you miss a dose of omeprazole it can be taken as soon as you remember. Do not take the dose if there is less than six hours before the next dose – just take the next dose as normal. Do not doubleup on any doses.

# Storing the medication

It is important to keep omeprazole locked away out of the reach of children. Do not keep the medication in the bathroom, near the kitchen sink or in other damp warm places because this may make it less effective.

# Use of other medication

Check with your doctor or pharmacist before giving any other medicine including those you buy without a prescription from a pharmacy, supermarket or health food shop.

# Medication Profile – Medprof®

<ul> <li>seed oil (migraines)</li> <li>s information will help you use it safely and effectively: doctor or pharmacist if you experience any unusual effectively.</li> <li>umber to Take Purpose for Middle Even Bed-Middle Even Rectines</li> <li>umber to Take Purpose for Middle Even Rectines</li> <li>time To thin the blood to prevent heart attack or stroke.</li> <li>1</li> &lt;</ul>	Name: Rebel Ann Jones 000001	Ann Jones 0	00001	-	Medic	Medication Profile	XXXX Hospital XXXX Street ADELAIDE SA 5000 Telephone 8000 0000
rescribed the following medication. This information will help you use it safely and effectively.       than those listed may occur. See your doctor or pharmacist if you experience any unusual effectively.       On     Other Names     Number to Take     Purpose for       Dim     Other Names     Number to Take     Purpose for       Mom-     Mid-     Even-     Peurpose for       Mom-     Mid-     Even-     Peurpose for       Astrix     1     1     For blood to prevent heart attack or stroke.       Diatomin     1     1     1     For blood pressure.       Diatomin     1     1     1     1       Diatomin     1     1     1     1       Diatomin     35     35     1     1       Coversyl     35     1     1     1       Diatomin     1     1     1     1       Diatomin     35     1     1     1       Diatomin     35     1     1     1       Provide     Solostar     35     1     1       Provide     Bood sugar levels.     1     1	Vllergies: Penicilli	in (anaphylaxis),	sesame	seed oi	ll (migra	iines)	
Other Names     Number to Take     Purpose for       Mom- ing     Mom- day     Mid- bing     Even- time     Even- time     Even- time     Even- time       Cartia     1     To thin the blood to prevent heart attack or stroke.     To thin the blood to prevent heart attack or stroke.       Astrix     1     1     1     To thin the blood to brevent heart attack or stroke.       Diabex     1     1     1     To control blood sugar levels       Diaformin     35     1     1     Insulin for control blood sugar lood sugar levels.	u have been prescribe de effects other than th	ed the following medic tose listed may occur.		informati loctor or p	on will hel <sub>,</sub> harmacis	p you use it safely and effective t if you experience any unusua.	ely. I effects from medications, or if you require more information.
Cartia     To thin the blood to prevent heart attack or stroke.       Cardiprin     1     To thin the blood to prevent heart attack or stroke.       Coversyl     1     For blood pressure.       Diabex     1     1       Diabex     1     1       Diabex     35     1       Lantus     35     1       Lantus     35     1	Medication Name	Other Names	Morn- ing	mber to Mid- E dav			Special Instructions
Coversyl     1     For blood pressure.       1     1     1     1       Diabex     1     1     1       Diaformin     1     1     1       Glucophage     1     1     1       Lantus     35     1     1       Solostar     35     blood sugar levels.	Aspirin Tablets 100 mg	Cartia Cardiprin Astrix	-				
Diabex     To control blood sugar       Diaformin     1     1       Blucophage     1     1       Glucophage     1     1       Lantus     35     blood sugar levels.       Lood sugar levels.     blood sugar levels.	Perindopril Tablets 5 mg	Coversyl	-			For blood pressure.	Do not take potassium supplements unless advised by your doctor. Space doses away from antacids. May cause cough, alteration of taste, rash, stomach upset, dizziness or diarrhoea. See your doctor if this is a problem.
Lantus la controlling Solostar 35 blood sugar levels. units units	Metformin Tablets 1000 mg	Diabex Diaformin Glucophage	-	<del>.</del>	<del>.</del>	To control blood sugar levels	
	Long acting insulin analogue – insulin glargine 100 units per mL	Lantus Solostar	35 units			Insulin for controlling blood sugar levels.	Inject subcutaneously, as directed. Usually administered in the abdomen, or less commonly in the thigh, upper arm or buttocks. Rotate injection sites in the same general area. Pinch skin to reduce risk of injecting into a blood vessel. Store in the fridge (2 – 8 °C), protect from light, do not freeze. Allow to come to room temperature before administering. Storage of a vial at room temperature (up to 25 °C) is acceptable for up to 1 month. <b>Do not mix insulin glargine with other insuling</b> .
	If you need further assistance call the 'phone number at <b>Prepared by: Jay Brown</b> , <b>Med 1A pharmacist</b>	If you need further assistance call the 'phone number a Prepared by: Jay Brown , Med 1A pharmacist		ne top of t	the top of this profile.		Phone: 08 8000 0000 (switchboard) and ask for pager #9999

	A formation	SA Headth	MEDICATION CARD		Name:	MRN:	<ul> <li>This card contains important information for you and your Doctor</li> </ul>	<ul> <li>Please show this card every time you visit your Doctor or return to hospital</li> </ul>
	11	¥ K D	c	N O	1 T A	DIC	ions? M. E.	HL. 752 7530-4130 Pascances
				Medication sensitivities: nij known			Need further advice or information about your medications? Your Clinical Pharmacist during this admission	can be contacted by phoning RGH on 8276 9666 and asking for Pager Number
	w. Sctor H.ONE		gr age					
	blone or ble below. ACTLY ocal Doctor ocal Doctor	DNISOL	Tabs					
thasone	thasone on the table LETS EXAC LETS EXAC reakfast. thown. s on dates s on dates s		NE/PRE	Tabs				
The information and lable below are menoed ONLT for those taking Prednisolone or Dexamethasone	Your Doctor has prescribed a course of Prednisolone or Dexamethasone which is summarised on the table below. IT IS IMPORTANT TO TAKE THE TABLETS EXACTLY AS SHOWN.	Take each dose in the morning after breakfast. You may need to obtain more tablets from your local Doctor in order to complete the treatment as shown. Take the following number of tablets on dates shown	arter oreaniasty. DEXAMETHASONE / PREDNISOLONE	DATES (inclusive)				

# Medication Profile – Handwritten medication card

ig medica	STRENGTH	Lake of use the joinowing medications every day (of as directed) MEDICATION STRENGTH BRAND NAMES	BREAK-	BREAK- LUNICH DINNER BEDTIME	DINNER	Valid from	Valid from 2011 1.09	Take or use the following medication ONLY when needed
	300mg	Salprin	22				blood Huinner	For concribation. Clovel with
Spironolactone	25mm	Aldactone Spiractin	-				for heart	Senna TWO tablets twice
	62.5mm	Lanoxin-PG	Ч				for heart	daily
	25mg	Dilatrend	-			-	for heart	
	40mg	40mg Lasix Urex	-				fluid tablet	
	5mg	Monopril	-				for heart	
	100mg	Zyloprim	-				for gout	
	40mg	Lipex Zocor				1	lowers cholesterol	
	loom	Betamin	-				vitamin B	
	Sma	Solone	H			_	vheumatoid arthitis	
Sulphasalazine	500mg	500mg Salazopyvik BN	С			2	2 Meumatoid authritic	
						T		

# Dose administration aid backing

#### Example - Dose Administration Aid backing

#### Name: Arthur Jones

Medication		Numbe	r to take	
Name	Morning	Midday	Evening	Bed- time
Aspirin 100mg tablets	1			
Atorvastatin 40mg tablets	1			
Perindopril 10mg tablets	1			
Indapamide 2.5mg tablets	1			
Metformin 1g tablets	1	1	1	
Gliclazide MR 30mg tablets	1			
Paracetamol 500mg tablets	2	2	2	2
Amitriptyline 25mg tablets				Half
Amoxycillin/Clavulanic acid 875/125mg tablets	1		1	

Not packed in dosette: Insulin glargine, temazepam

#### DANGER KEEP OUT OF THE REACH OF CHILDREN

XX Hospital, J. Brown (pharmacist) Packed 15/07/09

# Warfarin booklet

nt ook		Strength	Apperance	Colour
IUDUOK	Warfarin (Marevan	1mg	M1	Brown
	brand)	3mg	МЗ	Blue
		5mg	М5	Pink
	<b>Warfarin</b> (Coumadin	1mg	COUMAON	Light Tan
	brand)	2mg	2	Lavender
		5mg	5	Green
ays carry this book with you	It is recommendation		you continue warfarin duri	

Name		_
Address		_
		_
Hospital MRN		_
Name of antico	agulant	_
Indication		_
Desired INR rar	ge	_
Intended durat	on of treatment	_
		_
Patient's G.P.		_
Telephone No.		

Blc Date res	Blood test result (INR)	Daily dose until next blood test	Date of next blood test	Comments

# Appendix 6 – Glossary

#### Accountability

Being answerable for your actions; or as a representative of an organisation, to be answerable for either your actions or the actions of your organisation.

#### Active ingredient

In the case of medicines, the ingredient responsible for the therapeutic effect. This term can be interchanged with 'approved name' or 'generic'.<sup>1</sup>

#### Adverse drug event

An adverse event due to a medicine. This includes harm from the medicine itself (adverse drug reaction) and harm resulting from errors or system failures associated with the preparation, prescribing, dispensing, distribution or administration of medicines.<sup>2</sup>

#### Adverse drug reaction

A response to a drug which is noxious and unintended, and which occurs at doses normally used or tested in man for the prophylaxis, diagnosis, or therapy of disease, or for the modification of physiologic function.<sup>3</sup>

#### Appropriately skilled health care professional

A health care professional who has the relevant knowledge and ability to perform a task to a pre-defined standard of competence. Assessment and monitoring of competency is at the discretion of the hospital.

#### Brand name

The product name given to a medication by a manufacturer.

#### Carer

A person responsible for or taking part in, the care of another person receiving health care. Carers can be formal, such as a paid community care worker, or informal, such as a family member.<sup>1</sup>

For the purpose of this handbook and ease of reading this term has not been included. Where the term patient is used, it is intended to read as patient and/or carer.

#### **Complementary medicines**

Medicinal products containing herbs, vitamins, minerals and nutritional supplements, homeopathic medicines and certain aromatherapy products. Complementary medicines comprise traditional medicines, including Chinese medicines, Ayurvedic medicines and Australian indigenous medicines.<sup>4</sup>

#### Consumer

A person receiving health care from a health care professional. This term has not been used in this document.<sup>1</sup>

For the purpose of the handbook and ease of reading, the term patient has been used and is intended to include consumer, client or other person, however titled, receiving health care.

#### Consumer medicines information

Brand-specific leaflets produced by a pharmaceutical company, in accordance with the Therapeutic Goods Regulations (Therapeutic Goods Act 1989), to inform patients about prescription and pharmacist-only medicines. Available from a variety of sources; for example, enclosed within the medication package, supplied by a pharmacist as a leaflet or computer printout, provided by a doctor, nurse or hospital, or available from the pharmaceutical manufacturer or via the internet (www.ebs.tga.gov.au)<sup>2</sup>.

#### Discrepancy

An inconsistency or difference in the medication regimen identified during the medication reconciliation process. A discrepancy can be either intentional or unintentional.

#### Dose administration aid

A device or packaging system where doses of one or more solid oral dosage forms of medicines can be organised according to time of administration.<sup>1</sup>

#### Episode of care

An instance where a patient comes into contact with, or seeks the services of a health care professional, whether within the home, community-based service or a hospital.

A new episode of care commences each time a patient moves to a new health care setting and health care professional.<sup>1</sup>

#### Health care professional

Persons who have professional qualifications in all health care settings; for example, doctors, pharmacists, nurses, midwives, and allied health professionals.<sup>1</sup>

#### Health service

A location where health care professionals work in a systematic way to deliver health care to patients; for example hospitals, clinics, outpatient facilities, residential care facilities, pharmacies, professionals' consulting rooms.<sup>2</sup>

For the purpose of the handbook and ease of reading, the term hospital has been used and is intended to include all relevant health care settings.

#### Home medicines review

The home medicines review (HMR, also known as DMMR – Domiciliary Medication Management Review) is a patient-focused, structured and collaborative health care service provided in the community setting, to optimise quality use of medicines and consumer understanding. It involves the consumer, their general practitioner, their pharmacy, and other relevant members of the health care team<sup>5</sup>.

#### Hospital

A location where health care professionals deliver health care to patients. For the purpose of this handbook, the term hospital is intended to include all health care settings as defined under health service.

#### Hospital managers

Persons who are responsible for the clinical governance, administration and financial management of hospitals providing health care.<sup>2</sup>

#### Medication profile

A list of all medications currently used by a patient.

#### Over-the-counter medicines

Health care products that can be purchased without a prescription.<sup>2</sup>

#### Patient

A person receiving health care. For the purpose of this handbook and ease of reading, only this term has been used. It is intended to include consumers, clients and other people, however titled, receiving health care from a health care professional.<sup>2</sup>

For ease of reading this term is also intended to include and/or carer.

#### Pharmaceutical Benefits Scheme (PBS)

A system for subsidising the cost of most prescription medicines, as determined by the Australian Government under the National Health Act 1953. This scheme also includes medicines for veterans under the Repatriation Pharmaceutical Benefits Scheme (RPBS).

#### Responsibility

To be entrusted with or assigned a duty. In many instances, responsibility is assumed, appropriate with a person's duties.

Responsibility can be delegated to someone who has the ability to carry out the task or function; however, the person who delegated responsibility remains accountable, along with the person accepting the task or function.<sup>1</sup>

#### Senior health care professional

Health care professionals who are responsible for the clinical governance, administration and management of their work unit providing health care.

- 1. APAC Australian Pharmaceutical Advisory Council
- 2. ACSQHC Australian Commission on Safety and Quality in Health Care
- 3. WHO World Health Organisation
- 4. TGA Therapeutic Goods Administration
- 5. Pharmacy Guild of Australia

#### Abbreviations

- FMC Flinders Medical Centre
- RAH Royal Adelaide Hospital
- RGH Repatriation General Hospital
- **TQEH** The Queen Elizabeth Hospital
- WCH Women's and Children's Hospital

# Appendix 7 – Acknowledgement

## Handbook writing group members:

Kaye Barratt, Senior Project Officer, Pharmaceutical Reforms SA Health Lauren Beckmann, Senior APAC Pharmacist Lyell McEwin Hospital Naomi Burgess, Pharmacy Consultant, Pharmaceutical Reforms SA Health Lauren Cortis, Area Manager, Clinical Pharmacy Services Women's and Children's Hospital Sharon Goldsworthy, A/Director of Pharmacy The Queen Elizabeth Hospital Sally Marotti, Clinical Team Leader, Pharmacy The Queen Elizabeth Hospital Anna McClure, Clinical Pharmacy Coordinator Repatriation General Hospital Olimpia Nigro, A/Team Leader, Clinical Pharmacy Royal Adelaide Hospital Cameron Phillips, Clinical Pharmacist Educator Flinders Medical Centre Kathy Read, Nursing Director, Cardiovascular Services Royal Adelaide Hospital Lisa Spurling, Project Manager, Pharmaceutical Reforms Flinders Medical Centre Sean Turner, A/Director of Pharmacy Women's and Children's Hospital

In addition to the writing group members, the following individuals have contributed significantly to the development of the handbook and SA APAC key performance indicators.

Chris Doecke, Director of Pharmacy	Royal Adelaide Hospital
Josephine Thomas, Consultant Physician, Department of General Medicine	Royal Adelaide Hospital
Kerrie Westaway, Senior Project Officer, Medication Safety	SA Health

# Handbook reviewers

SA Health also acknowledges the contribution of the following individuals who reviewed the handbook and provided valuable feedback:

Anita Abarno Repatriation General Hospital	
Kamales Arumugam The Queen Elizabeth Hospital	
Catherine Drake Royal Hobart Hospital	
Margaret Duguid Australian Commission on Safety and Quality in Health C	are
Vaughn Eaton Flinders Medical Centre	
Lisa Kalisch University of South Australia	
Daniel Lalor Clinical Excellence Commission	
Karen Macolino Royal Adelaide Hospital	
Karen O'Leary Society of Hospital Pharmacists of Australia	
Usha Ritchie Women's and Children's Hospital	
Amber RobertsDepartment of Health and Human Services, Tasmania	
Lisa Robertson Flinders Medical Centre	
Kirsty Scarborough Royal Adelaide Hospital	
Jackie Sutherland Noarlunga Health Service	
George Taylor University of Tasmania	

## For more information

Pharmaceutical Reforms SA Health 11 Hindmarsh Square Adelaide SA 5000 Telephone: 08 8226 7375 / 08 8226 7240 www.safetyandquality.sa.gov.au/pharmreforms

Non-English speaking: for information in languages other than English, call the Interpreting and Translating Centre and ask them to call The Department of Health. This service is available at no cost to you, contact (08) 8226 1990.

© Department of Health, Government of South Australia. All rights reserved. ISBN: 978-1-74243-189-5 FIS: 10057. Printed November 2010.

